

Fisher Funds TWO KiwiSaver Scheme Investment Update

GlidePath Age 25 (closed to new investors)

For the quarter ended: 31 March 2025 This investment update was first made publicly available on: 1 May 2025.

What is the purpose of this update?

This document tells you how GlidePath Age 25 has performed and what fees were charged. The document will help you to compare the fund with other funds. Fisher Funds Management Limited prepared this update in accordance with the Financial Markets Conduct Act 2013. This information is not audited and may be updated.

Description of this Fund

GlidePath Age 25 is a representation of the GlidePath life cycle. This investment option is fully invested in the Equity Fund.

Total value of the fund	\$1,084,856
Number of investors in the fund	56
The date the fund started	1 July 2014

What are the risks of investing?

Risk indicator for GlidePath Age 25:



The risk indicator is rated from 1 (low) to 7 (high). The rating reflects how much the value of the fund's assets goes up and down. A higher risk generally means higher potential returns over time, but more ups and downs along the way.

To help you clarify your own attitude to risk, you can seek financial advice or work out your risk profile at ipq.fisherfunds.co.nz/fftwo.

Note that even the lowest category does not mean a risk-free investment, and there are other risks that are not captured by this rating.

This risk indicator is not a guarantee of a fund's future performance. The risk indicator is based on the returns data for the past 5 years. While risk indicators are usually relatively stable, they do shift from time to time. The risk indicator will continue to be updated in future investment updates.

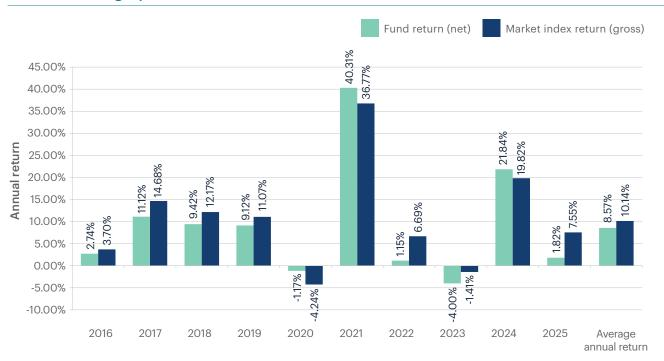
See the product disclosure statement (PDS) for more information about the risks associated with investing in this fund.

How has the fund performed?

	Average over past 5 years	Past year
Annual return (after deductions for charges and tax)	11.06%	1.82%
Annual return (after deductions for charges but before tax)	12.02%	2.96%
Market index annual return (reflects no deduction for charges and tax)	13.13%	7.55%

The market index return is made up of 100% Equity Fund market index return. Additional information about the market index is available on the offer register at disclose-register.companiesoffice.govt.nz under Fisher Funds TWO KiwiSayer Scheme or OFR10666.

Annual return graph



This shows the return after fund charges and tax for the last 10 years ending 31 March. The last bar shows the average annual return for the last 10 years, up to 31 March 2025.

Important: This does not tell you how the fund will perform in the future.

Returns in this update are after tax at the highest prescribed investor rate (PIR) of tax for an individual New Zealand resident. Your tax may be lower. The market index return reflects no deduction for charges and tax.

What fees are investors charged?

Investors in GlidePath Age 25 are charged fund charges. In the year to 31 March 2024 these were:

	% of net asset value
Total fund charges	1.15%
Which are made up of:	
Total management and administration charges	1.15%
Including:	
Manager's basic fee	1.06%
Other management and administration charges	0.09%
Total performance-based fees	0.00%

There is no extra charge for GlidePath. The annual fund charges for the underlying fund(s) apply.

Small differences in fees and charges can have a big impact on your investment over the long term.



Example of how this applies to an investor

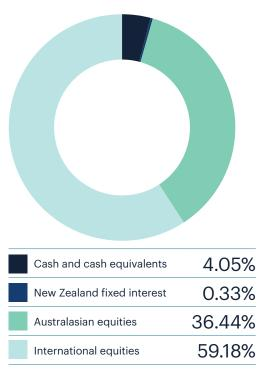
Jen had \$10,000 in the fund at the start of the year and did not make any further contributions. At the end of the year, Jen received a return after fund charges were deducted of \$182 (that is 1.82% of her initial \$10,000). This gives Jen a total return after tax of \$182 for the year.



What does the fund invest in?

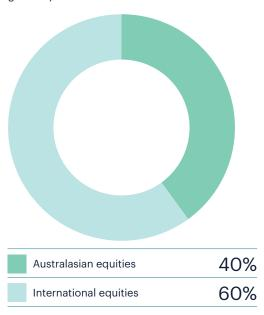
Actual investment mix

This shows the types of assets that the fund invests in.



Target investment mix

This shows the mix of assets that the fund generally intends to invest in.



Currency hedging

The currency hedge ratios for each asset class (hedged into NZD) at quarter end are:

	Benchmark	Actual
Australian equities	70%	70.3%
International equities	50%	50.9%

Top 10 investments

Name	% of fund net assets	Туре	Country	Credit rating (if applicable)
Fisher & Paykel Healthcare Corp Ltd	3.38%	Australasian equities	NZ	NA
ANZ 10 A/C - Current Accounts	3.20%	Cash and cash equivalents	NZ	AA-
Microsoft Corporation	2.57%	International equities	US	NA
Amazon.Com Inc	2.26%	International equities	US	NA
Infratil Limited	1.97%	Australasian equities	NZ	NA
CSL Limited	1.90%	Australasian equities	AU	NA
Xero Limited	1.87%	Australasian equities	AU	NA
Auckland International Airport Limited	1.69%	Australasian equities	NZ	NA
Alphabet Inc Cap Stock Class A	1.58%	International equities	US	NA
Mainfreight Limited	1.57%	Australasian equities	NZ	NA

The top 10 investments make up 21.99% of the fund.

Key personnel

Name	Current position	Time in current position	Previous or other position	Time in previous or other position
Ashley Gardyne	Chief Investment Officer	3 Years, 9 Months	Senior Portfolio Manager, International Equities, Fisher Funds Management Limited	5 Years, 5 Months
Mark Brighouse	Chief Investment Strategist	7 Years, 8 Months	Chief Investment Officer, Fisher Funds Management Limited	5 Years, 9 Months
Sam Dickie	Senior Portfolio Manager, International Equities and Property & Infrastructure	2 Years, 6 Months	Senior Portfolio Manager, NZ Equities and Property & Infrastructure, Fisher Funds Management Limited	5 Years, 7 Months
Robbie Urquhart	Senior Portfolio Manager, Australian Equities	6 Years, 10 Months	Portfolio Manager / Principal, Trafalgar Copley Limited	11 Years, 0 Months
Matt Peek	Portfolio Manager, NZ Equities	2 Years, 6 Months	Senior Investment Analyst, NZ Equities, Fisher Funds Management Limited	5 Years, 6 Months

Further information

You can also obtain this information, the PDS for the Fisher Funds TWO KiwiSaver Scheme, and some additional information from the offer register at disclose-register.companiesoffice.govt.nz under Fisher Funds TWO KiwiSaver Scheme or OFR10666.