

WESTPAC KIWISAVER SCHEME

Product Disclosure Statement.

25 September 2024.

This product disclosure statement replaces the product disclosure statement dated 27 June 2024.

This document gives you important information about this investment to help you decide whether you want to invest. There is other useful information about this offer on disclose register.companiesoffice.govt.nz. BT Funds Management (NZ) Limited has prepared this document in accordance with the Financial Markets Conduct Act 2013. You can also seek advice from a financial advice provider to help you to make an investment decision. Issuer: BT Funds Management (NZ) Limited.



1. Key information summary

What is this?

This is a managed investment scheme. Your money will be pooled with other investors' money and invested in various investments. BT Funds Management (NZ) Limited (BTNZ, we, our or us) will invest your money and charge you a fee for its services. The returns you receive are dependent on the investment decisions of BTNZ and its underlying investment managers and the performance of the investments. The value of those investments may go up or down. The types of investments and the fees you will be charged are described in this document.

What will your money be invested in?

The Westpac KiwiSaver Scheme (**Westpac KiwiSaver**)¹ offers eight investment options (**funds**) for you to invest in under this Product Disclosure Statement (**PDS**). These investment options are summarised in the table on the next page. More information about the investment target and strategy for each investment option is provided in section 3.

Who manages the Westpac KiwiSaver Scheme?

BTNZ is the manager of Westpac KiwiSaver. We are the specialist funds management business of Westpac in New Zealand. See section 7 for more information about us.

How can you get your money out?

KiwiSaver is designed to help you save for retirement, so in most cases you can only withdraw your savings after reaching KiwiSaver Qualifying Age (currently 65).

You may be able to withdraw some or all of your savings earlier in limited circumstances.

See section 2 for more information.

How will your investment be taxed?

Westpac KiwiSaver is a Portfolio Investment Entity (**PIE**). The amount of tax you pay in respect of a PIE is based on your prescribed investor rate (**PIR**). This can be 10.5%, 17.5% or 28%. See section 6 of the PDS (What taxes will you pay?) on page 15 for more information.

Where can you find more key information?

We are required to publish quarterly updates for each fund. The updates show the returns, and the total fees actually charged to investors, during the previous year. The latest fund updates are available at **westpac.co.nz/kiwisaverfundupdates**. We will also give you copies of those documents on request.

¹ The term 'Westpac KiwiSaver' is an abbreviation for 'the Westpac KiwiSaver Scheme' and you should view those terms interchangeably.

Fund	Investment objective	Risk indicator	Annual fund changes²
High Growth Fund	This fund aims to provide the highest long-term returns of any of the funds. It invests solely in growth assets. Volatility is expected to be the highest of the funds.	Potentially lower returns 1 2 3 4 5 3 6 7 Lower risk Potentially higher returns > Higher risk >	0.70%
Growth Fund	This fund aims to provide higher returns over the long term than the Balanced Fund. It invests primarily in growth assets but also has an allocation to income assets. Volatility is expected to be higher than the Balanced Fund but lower than the High Growth Fund.	Potentially lower returns Potentially higher returns > 1 2 3 4 5 6 7 Lower risk Higher risk >	0.55%
Balanced Fund	This fund aims to provide medium returns over the medium to long term. It has a higher target allocation to growth assets than to income assets. Volatility is expected to be higher than the Default Balanced Fund but lower than the Growth Fund.	Potentially lower returns Potentially higher returns > 1 2 3 4 5 6 7 Lower risk Higher risk >	0.50%
Default Balanced Fund	This fund aims to provide moderate to medium returns over the medium to long term. It has equal target allocations to growth assets and income assets. Volatility is expected to be higher than the Moderate Fund but lower than the Balanced Fund.	Potentially lower returns Potentially higher returns > 1 2 3 4 4 5 6 7 Lower risk Higher risk >	0.40%
Moderate Fund	This fund aims to provide moderate returns over the medium term. It has a higher target allocation to income assets than to growth assets. Volatility is expected to be higher than the Conservative Fund but lower than the Default Balanced Fund.	Potentially lower returns Potentially higher returns > 1 2 3 4 5 6 7 Lower risk Higher risk >	0.40%
Conservative Fund	This fund aims to provide stable returns over the short to medium term. It invests primarily in income assets but also targets a 25% allocation to growth assets. Volatility is expected to be higher than the Defensive Conservative Fund but lower than the Moderate Fund.	Potentially lower returns 1 2 3 4 5 6 7 Lower risk A boundary of the control o	0.40%
Defensive Conservative Fund	This fund aims to provide stable returns over the short to medium term. It invests primarily in income assets but also targets a 20% allocation to growth assets. Volatility is expected to be higher than the Cash Fund but lower than the Conservative Fund.	Potentially lower returns Potentially higher returns > 1 2 3 4 5 6 7 Lower risk Higher risk >	0.40%
Cash Fund	This fund aims to provide stable returns over the short term. It invests in income assets of a short term nature such as bank deposits, floating rate notes and money market securities. Volatility is expected to be the lowest of the funds.	Potentially lower returns Potentially higher returns > 1 2 3 4 5 6 7 Lower risk Higher risk >	0.25%

See section 4 for an explanation of the risk indicator and for information about other risks that are not included in the risk indicator. To help you clarify your own attitude to risk, you can seek financial advice or work out your risk profile at **sorted.org.nz/tools/investor-profiler**.

 $^{2\,\,}$ As a percentage of net asset value - see section 5 for more information.

³ The High Growth Fund is open for investment from 25 September 2024 – as it does not have a return history, its risk indicator is calculated using market index returns (rather than actual fund returns) for the 5 years ended 30 June 2024. As a result, the fund's risk indicator may provide a less reliable indication of its potential future volatility.

⁴ The Default Balanced Fund opened for investment from 1 December 2021 – as it does not have a 5-year return history, its risk indicator is calculated using market index returns for the period 1 July 2019 to 1 December 2021 and actual returns for the period 2 December 2021 to 30 June 2024. As a result, the fund's risk indicator may provide a less reliable indication of its potential future volatility.

Contents

1.	Key information summary	1
2.	How does this investment work?	4
3.	Description of your investment options	8
4.	What are the risks of investing?	13
5.	What are the fees?	.14
6.	What taxes will you pay?	.15
7.	Who is involved?	.16
8.	How to complain	.17
9.	Where you can find more information	18
10	How to apply	.18

BTNZ is the scheme provider and Westpac New Zealand Limited (Westpac NZ) is a distributor of Westpac KiwiSaver. Investments made in Westpac KiwiSaver do not represent bank deposits or other liabilities of Westpac Banking Corporation ABN 33 007 457 141 (Westpac Banking Corporation), Westpac NZ or other members of the Westpac Banking Corporation group of companies (Westpac Group). They are subject to investment and other risks, including possible delays in payment of withdrawal amounts in some circumstances, and loss of investment value, including principal invested. The ultimate holding company of BTNZ is Westpac Banking Corporation. None of BTNZ, Westpac NZ, Westpac Banking Corporation, any member of the Westpac Group, The New Zealand Guardian Trust Company Limited (as the Supervisor), or any director or nominee of any of those entities, or any other person guarantees Westpac KiwiSaver's performance, returns or repayment of capital. Westpac KiwiSaver is not offered, and this PDS does not constitute an offer, in any jurisdiction other than New Zealand. Disclosure statements under the Financial Markets Conduct Act 2013 are available on request and free of charge from Westpac NZ or your financial adviser. BTNZ accepts no responsibility for the availability or content of any non-Westpac website.

2. How does this investment work?

This PDS offers you membership of Westpac KiwiSaver, which is a trust registered under the Financial Markets Conduct Act 2013 as a KiwiSaver scheme. Westpac KiwiSaver is governed by a Trust Deed, which is an agreement between us and our Supervisor.

The main purpose of Westpac KiwiSaver is to help you save for retirement and provide retirement benefits.

How your savings are invested.

When you invest in a fund in Westpac KiwiSaver, your money is pooled together with other investors' money to buy investments for that fund.

The money you invest buys units in the fund(s) you choose. Each unit represents a share of a fund and has a unit price so you know what your share of the fund is worth.

Changes in the value of a fund's assets will be reflected in its unit price. Generally speaking, if the fund's assets go up in value, your units will be worth more and if they go down in value, your units will be worth less.

The assets of one fund cannot be applied to meet the liabilities of any other fund.

We are a default KiwiSaver scheme provider appointed by the Government under an Instrument of Appointment. The Instrument of Appointment prevails over the Westpac KiwiSaver Trust Deed.

It's important to note that no person or party guarantees the performance of Westpac KiwiSaver, including any returns or repayment of capital. There is no Government guarantee for any KiwiSaver scheme or KiwiSaver fund.

Key benefits of investing in the Westpac KiwiSaver Scheme.

- · A range of investment options to suit your needs.
- · Competitive fees and no hidden charges.
- · Mainly active investment management.
- Investment mangement from our experienced in-house professionals and from specialist investment managers around the world that we choose based on their skills and experience.
- Sustainable investment, which we believe helps us better manage investment risk and opportunities (see section 3 for more information).

Joining the scheme.

To be eligible to join KiwiSaver you must be:

- · a New Zealand citizen or entitled to be in New Zealand indefinitely; and
- living or normally living in New Zealand (or a State Services employee serving overseas).

There are no age restrictions.

You may be automatically enrolled in Westpac KiwiSaver because it is your employer's chosen scheme or because you are a default member.

If you have been automatically enrolled, you may opt out of KiwiSaver within the first eight weeks. If you opt into KiwiSaver you can't opt out.

If you don't choose a fund in Westpac KiwiSaver, any contributions will be invested in the Default Balanced Fund (including if you're a default member allocated to Westpac KiwiSaver by Inland Revenue).

Section 10 explains how to join Westpac KiwiSaver (unless you are automatically enrolled).

Making investments.

The ways you can contribute are set out below (see 'Westpac KiwiSaver Scheme – Other Material Information' (**OMI**) at **disclose-register.companiesoffice.govt.nz** (**Disclose**) for more details).

Employee contributions.

You can choose to contribute an amount equal to 3%, 4%, 6%, 8% or 10% of your before tax pay.

If you don't choose a contribution rate, your rate will be 3%. You can change your contribution rate through Westpac Online Banking, your employer or Inland Revenue.

Your employer will deduct your contributions from your after-tax pay and pass them to Inland Revenue who will then pass them on to Westpac KiwiSaver.

Subject to some restrictions, you can take a savings suspension, where you stop making employee contributions for up to 12 months (you can apply for another savings suspension when your current one ends).

Employer contributions.

Generally, your employer must also make regular contributions to your KiwiSaver account, unless:

- · you're under 18
- you've reached KiwiSaver Qualifying Age or made a life-shortening congenital condition withdrawal (see "Withdrawing your investments")
- · you're on a savings suspension or otherwise not contributing from salary or wages, or
- they're already making contributions for you to another retirement scheme which meet their employer contribution obligations.

Your employer's contributions must equal 3% of your before-tax pay. Employer's superannuation contribution tax is deducted from them.

Government contributions.

If you're eligible, the Government contributes 50 cents for every \$1 you contribute, up to a maximum Government contribution of \$521.43 a year (from 1 July to 30 June).

See More about KiwiSaver contributions in the OMI for more information.

Voluntary contributions.

You can make lump sum or regular contributions of any amount at any time. You can do this through Westpac Online Banking, at any Westpac NZ branch or by completing the direct debit form at the back of this PDS.

You may also be able to transfer savings from another retirement scheme to Westpac KiwiSaver.

Withdrawing your investments.

As Westpac KiwiSaver is a KiwiSaver scheme, in most cases your money is locked in until you reach KiwiSaver Qualifying Age – this is the standard New Zealand Superannuation qualifying age (currently 65).

Restrictions on withdrawals are set out in the KiwiSaver Act 2006. The withdrawal provisions are summarised in this PDS.

The table below summarises at high level some of the withdrawal options and the contribution types that can be withdrawn. Conditions apply in each case - for more details, see *Withdrawing from the Westpac KiwiSaver Scheme* in the OMI.

After you reach KiwiSaver Qualifying Age.

After reaching KiwiSaver Qualifying Age, you can:

- · continue saving with Westpac KiwiSaver, and/or
- · make contributions or withdrawals at any time (conditions apply in the Scheme's case, as detailed below).

Currently, the minimum amount for any lump sum withdrawal is \$500, and the minimum monthly amount for regular withdrawals is \$100 (you can make monthly, fortnightly or weekly withdrawals).

We can alter these conditions at any time.

We can also set a minimum balance that must remain in your account or a fund. Currently there is no minimum balance.

If your account has a zero balance, we can close the account and then you will cease to be a member of Westpac KiwiSaver. We will notify you before we close your account.

Before you reach KiwiSaver Qualifying Age.

You may be able to withdraw all or part of your KiwiSaver savings early. Some withdrawals require our approval and others require the Supervisor's approval. For all withdrawals, you must apply to us and meet certain conditions.

For further details of how you withdraw some or all of your KiwiSaver savings, see the OMI.

Withdrawals you can make from KiwiSaver.

	What you can withdraw									
When you can withdraw	Member and employer contributions ⁵ (and investment returns)	Government contributions	Government \$1,000 kick start ⁶ (if any)	Australian sourced amounts						
Reaching age 65	✓	✓	✓	√						
Retirement withdrawal when aged 60 to 64	×	×	x	✓						
First home purchase ⁷	✓	√	√	×						
Significant financial hardship	✓	×	×	✓						
Serious illness	✓	✓	√	✓						
Life-shortening congenital condition	✓	✓	√	✓						
Permanent emigration other than to Australia ⁸	✓	×	✓	×						
Death	✓	✓	✓	✓						

⁵ These can include amounts transferred to KiwiSaver from a non-Australian superannuation scheme.

⁶ This contribution will have been made only if you first joined KiwiSaver before 21 May 2015.

 $^{7\}quad \text{You must leave at least $1,000 plus any Australian-sourced amount in your KiwiSaver account.}$

⁸ Withdrawals on this basis cannot be made until one year after you emigrate (and the Government contributions amount must be repaid to Inland Revenue). If you emigrate to Australia, you cannot make a withdrawal, but you can choose to transfer entire balance (if it is below a maximum amount) to an Australian complying superannuation scheme that accepts the transfer.

Other ways to withdraw include these:

- · you can transfer to another KiwiSaver scheme at any time, if the other provider accepts the transfer, and
- if you've transferred savings to KiwiSaver from an overseas (non-Australian) superannuation scheme, you may be able to make a withdrawal to meet any New Zealand tax liability or additional student loan repayment obligation arising as a result of that transfer.

We may also be required by law to pay some or all of your KiwiSaver savings to someone else (for example if directed by a court order).

We can postpone withdrawals in certain limited circumstances – see the OMI.

We will normally pay withdrawals within 10 business days of your application being approved.

How to switch between funds.

You can move your savings between funds, direct future contributions to a new fund (or funds), or do both, at any time subject to any terms we may have. You can do this in Westpac Online Banking or by using the Switch Form on our website. We strongly suggest you take the time to complete the Westpac KiwiSaver Scheme Fund Chooser at westpac.co.nz/kiwisaver/calculators, or speak to a Westpac Financial Adviser, before switching between funds.

We can postpone switches in certain limited circumstances – see the OMI.

3. Description of your investment options

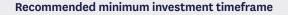
High Growth Fund

- Aims to provide the highest long-term returns of any of the funds
- · Invests solely in growth assets
- · Volatility is expected to be the highest of the funds
- · Returns will vary and may be low or negative at times.

Growth Fund

- Aims to provide higher returns over the long term than the Balanced Fund
- Invests primarily in growth assets but also has an allocation to income assets
- Volatility is expected to be higher than the Balanced Fund but lower than the High Growth Fund
- $\cdot\,\,$ Returns will vary and may be low or negative at times.

Target investment mix 68% International equities 26% Australasian equities 6% Listed property



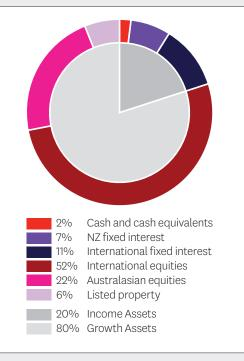
100% Growth Assets

13 years

Risk indicator[†]



Target investment mix



Recommended minimum investment timeframe

10 years



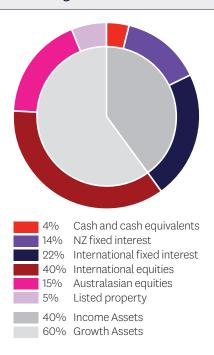
[†] For more information on the risk indicator and the risks of investing, see section 4.

[#] The High Growth Fund is open for investment from 25 September 2024 – as it does not have a return history, its risk indicator is calculated using market index returns (rather than actual fund returns) for the 5 years ended 30 June 2024. As a result the fund's risk indicator may provide a less reliable indication of its potential future volatility.

Balanced Fund

- Aims to provide medium returns over the medium to long term
- Has a higher target allocation to growth assets than to income assets
- Volatility is expected to be higher than the Default Balanced Fund but lower than the Growth Fund
- · Returns will vary and may be low or negative at times.

Target investment mix



Recommended minimum investment timeframe

7 years

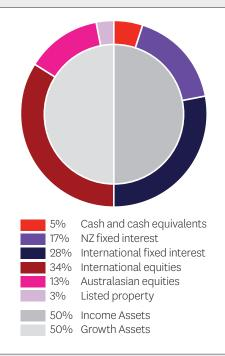
Risk indicator[†]



Default Balanced Fund

- Aims to provide moderate to medium returns over the medium to long term
- · Has equal target allocations to growth and income assets
- Volatility is expected to be higher than the Moderate Fund but lower than the Balanced Fund
- · Returns will vary and may be low or negative at times.

Target investment mix



Recommended minimum investment timeframe

6 years



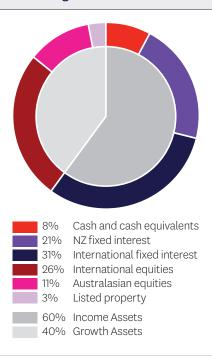
[†] For more information on the risk indicator and the risks of investing, see section 4.

The Default Balanced Fund opened for investment from 1 December 2021 – as it does not have a 5-year return history, its risk indicator is calculated using market index returns for the period 1 July 2019 to 1 December 2021 and actual returns for the period 2 December 2021 to 30 June 2024. As a result the fund's risk indicator may provide a less reliable indication of its potential future volatility.

Moderate Fund

- · Aims to provide moderate returns over the medium term
- Has a higher target allocation to income assets than to growth assets
- Volatility is expected to be higher than the Conservative Fund but lower than the Default Balanced Fund
- · Returns will vary and may be low or negative at times.

Target investment mix



Recommended minimum investment timeframe

5 years


Risk indicator[†]



Conservative Fund

- Aims to provide stable returns over the short to medium term
- Invests primarily in income assets but also targets a 25% allocation to growth assets
- Volatility is expected to be higher than the Defensive Conservative Fund but lower than the Moderate Fund
- · Returns will vary and may be low or negative at times.

Target investment mix



Recommended minimum investment timeframe

3 years

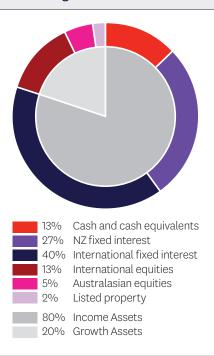


[†] For more information on the risk indicator and the risks of investing, see section 4.

Defensive Conservative Fund

- Aims to provide stable returns over the short to medium term
- Invests primarily in income assets but also targets a 20% allocation to growth assets
- Volatility is expected to be higher than the Cash Fund but lower than the Conservative Fund
- · Returns will vary and may be low or negative at times.

Target investment mix



Recommended minimum investment timeframe

3 years


Risk indicator[†]



Cash Fund

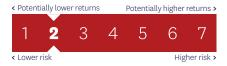
- · Aims to provide stable returns over the short-term
- Invests in income assets of a short-term nature such as bank deposits, floating rate notes and money market securities
- · Volatility is expected to be the lowest of the funds
- Long-term returns are likely to be lower than for investments that include growth assets.

Target investment mix



Recommended minimum investment timeframe

No minimum investment



[†] For more information on the risk indicator and the risks of investing, see section 4.

How the funds invest.

The Statement of Investment Policy and Objectives (**SIPO**) for Westpac KiwiSaver provides more detail on how we manage the funds, our investment strategy and the target investment mix and ranges for each fund.

Each fund's investment mix will vary from the target investment mix as market prices change, and if we pursue tactical investment opportunities or seek to protect asset values in periods of economic volatility. These variations are restricted by permitted ranges for each asset class.

In accordance with the SIPO, for every fund except the Cash Fund we may invest from time to time in commodities and other asset classes such as hedge funds and absolute return funds.

We may change the SIPO at any time (including to alter the target investment mix and ranges for any fund) after notifying the Supervisor. Any material changes to the SIPO will be described in the next annual report for Westpac KiwiSaver. The current SIPO is available at **disclose-register.companiesoffice.govt.nz**.

Further information about the assets in each fund can be found in the fund updates at **westpac.co.nz/kiwisaverfundupdates**.

Each fund in Westpac KiwiSaver invests in underlying funds (wholesale funds) that we also manage. The underlying funds' assets can be selected by us or external investment managers.

Sustainable investment.

Responsible investment, including environmental, social, and governance (**ESG**) considerations, is taken into account in the investment policies and procedures of Westpac KiwiSaver as at the date of this PDS. You can obtain an explanation of the extent to which responsible investment is taken into account in those policies and procedures at **westpac.co.nz/sustainableinvestment**.

We aim to invest each fund in line with our Sustainable Investment (SI) Policy. For detailed information on our approach to and methodology for sustainable investment, visit <u>westpac.co.nz/sustainableinvestment</u>, or see the SI Policy on Disclose.

We are committed to acting on climate change risk and opportunity by aligning our assets under management with a 1.5°C temperature pathway (this pathway refers to supporting efforts to limit global warming to 1.5°C above pre-industrial levels). We are also committed to supporting the goal of net zero greenhouse gas emissions by 2050 or sooner. Our approach to SI focuses on four key pillars (exclusions, ESG integration, stewardship and sustainable themes) as described in more detail in our SIPO and our SI Policy.

4. What are the risks of investing?

Understanding the risk indicator.

Managed funds in New Zealand must have a standard risk indicator. The risk indicator is designed to help investors understand the uncertainties both for loss and growth that may affect their investment. You can compare funds using the risk indicator.



The risk indicator is rated from 1 (low) to 7 (high). The rating reflects how much the value of the fund's assets goes up and down (volatility). A higher risk generally means higher potential returns over time, but more ups and downs along the way.

To help you clarify your own attitude to risk, you can seek financial advice or work out your risk profile at **sorted.org.nz/tools/investor-profiler**.

Note that even the lowest category does not mean a risk- free investment, and there may be other risks that are not captured by this rating.

This risk indicator is not a guarantee of a fund's future performance. The risk indicator is based on the returns data for the five years ended 30 June 2024. While risk indicators are usually relatively stable, they do shift from time to time. You can see the most recent risk indicator in the latest fund update for each fund.

The risk indicator for each fund can be found in section 3.

The period of returns used to calculate the risk indicators does not represent a full investment cycle for the funds and in some cases the output may be different if calculated using a longer timeframe. We believe an average investment cycle is generally considered to be a period of 7 to 10 years. If the period of returns data that a risk indicator is based on had unusually low or unusually high volatility the risk indicator may provide a less reliable indication of the potential future volatility of a fund.

General investment risks.

Some of the things that may cause a fund's value to move up and down, which affect the risk indicator, are:

- market risk the risk that a fund's value changes due to factors (here or overseas) affecting a particular financial market or asset class such as equities or fixed interest. These factors can include the economy, inflation, changes in interest rates and currency exchange rates, government and private debt levels, technological progress, productivity growth and company profits, each of which can impact market returns. Other factors include government policy in areas like taxation and regulation, and shocks such as pandemics and geopolitical or environmental events.
- **asset allocation risk** the risk that allocations to riskier assets adversely affect a fund's performance. Generally, growth assets (e.g. equities) are more volatile than income assets (e.g. fixed interest) and more likely to produce negative returns in the short term.
- active investment management risk to the extent that we and the underlying investment managers actively manage investments, a fund's investments may be more concentrated in particular assets, asset types, fixed interest maturity periods, geographical areas or industries. This will typically lead to returns which vary from the benchmarks for the asset classes we invest in, and creates the risk that the poor performance of an investment more significantly impacts returns or increases volatility. In addition, while derivatives are typically used to enable investments and manage risks, they may not perform in line with expectations (resulting in unexpected gains or losses and increased volatility).

- credit risk the risk that an investment in cash, fixed interest or derivatives may be impacted if an issuer or
 entity doesn't repay what they owe. This could result in lower returns and/or loss of some or all of the money
 invested by a fund.
- **liquidity risk** the risk that investments cannot be sold at the desired time, or accurately valued, due to market conditions. This may have a significant impact on the investments' value and may affect the processing of fund transactions (e.g. withdrawals and switches).
- **sustainable investment risk** sustainability and climate change risks can impact investment returns. Our funds follow a sustainable investment approach, consistent with our belief that this has a higher overall likelihood of creating and protecting long-term value. This approach leads to fewer investments to choose from, which may mean forgoing some financially profitable investment opportunities.

For more information on the risks of investing in Westpac KiwiSaver, see the OMI.

5. What are the fees?

You will be charged fees for investing in Westpac KiwiSaver. Fees are deducted from your investment and will reduce your returns. The fees you pay will be charged in two ways:

- regular charges (for example, annual fund charges). Small differences in these fees can have a big impact on your investment over the long term;
- · one-off fees (currently none).

Fund	Annual fund charges as a % of net asset value
High Growth	0.70%
Growth	0.55%
Balanced	0.50%
Default Balanced	0.40%
Moderate	0.40%
Conservative	0.40%
Defensive Conservative	0.40%
Cash	0.25%

Annual fund charges.

The annual fund charges for each fund consist solely of our annual management fee, which is accrued daily in the fund's unit price and paid to us monthly in arrears.

The management fee (which pays us for the services we provide) is also used to pay:

- · the Supervisor fee
- all administration expenses such as audit costs and service provider fees (including for services provided by our administration managers), and
- · all underlying investment management fees.

The underlying wholesale funds incur trading costs and expenses (including the costs of buying and selling investments, such as brokerage fees, spreads and any other out-of-pocket transaction costs which are repaid to custodians).

These trading costs and expenses are additional to the management fee. They affect the wholesale funds' value and consequently have an impact on the returns of the funds.

For more information about fees and expenses, see the OMI.

Example of how fees apply to an investor.

Sarah invests \$10,000 in the Balanced Fund. The starting value of her investment is \$10,000.

She is charged a management fee, which works out to about \$50 (0.50% of \$10,000). This fee might be more or less if her account balance has increased or decreased over the year.

Estimated total fees for the first year

· fund charges: \$50.

See the latest fund update for an example of the actual returns and fees investors were charged over the past year.

This example applies only to the Balanced Fund. If you are considering investing in other funds in Westpac KiwiSaver, this example may not be representative of the actual fees you may be charged.

The fees can be changed.

We may vary the fees from time to time, and introduce new fees not currently charged, as permitted by the Trust Deed.

However:

- · any fee changes in fees will be subject to the 'reasonable fees' restrictions outlined in the KiwiSaver Act, and
- the fees we can charge to investors in the Default Balanced Fund are limited by the Instrument of Appointment.

BTNZ must publish a fund update for each fund showing the fees actually charged during the most recent year. Fund updates, including past updates, are available at **westpac.co.nz/kiwisaverfundupdates**.

6. What taxes will you pay?

Westpac KiwiSaver is a portfolio investment entity. The amount of tax you pay is based on your prescribed investor rate (PIR). To determine your PIR, go to ird.govt.nz/roles/portfolio-investment-entities/find-my-prescribed-investor-rate. If you are unsure of your PIR, we recommend you seek professional advice or contact the Inland Revenue Department.

It is your responsibility to tell us your PIR when you invest or if your PIR changes. If you do not tell us, a default rate may be applied. If the rate applied to your PIE income is lower than your correct PIR, you will be required to pay any tax shortfall as part of the income tax year-end process. If the rate applied to your PIE income is higher than your PIR, any tax over-withheld will be used to reduce any income tax liability you may have for the tax year and any remaining amount will be refunded to you.

Provided you give us your IRD number and correct PIR, there is nothing further for you to do. We arrange for all taxes that apply to your Westpac KiwiSaver account to be paid (or refunded, in the case of a tax credit).

For more information on tax, see the OMI.

7. Who is involved?

About BTNZ.

We are the manager of Westpac KiwiSaver. Our registered office is:

Westpac on Takutai Square, 16 Takutai Square, Auckland 1010

You can contact us (or arrange to speak with a Westpac Financial Adviser) at:



0508 972 254 (or +64 9 375 9978 for overseas customers)



kiwisaverhelp@westpac.co.nz



A Westpac branch



PO Box 695, Wellington 6140

BTNZ is a climate reporting entity under the Financial Markets Conduct Act 2013. We must make annual disclosures called "climate statements" for Westpac KiwiSaver covering governance arrangements, risk management, strategy, and targets and metrics for mitigating and adapting to climate-related impacts. The annual climate statements for Westpac KiwiSaver are on the Climate-related Disclosures Register at companiesoffice.govt.nz/all-registers/climate-related-disclosures and on Disclose.

Who else is involved?

	Name	Role	
Supervisor and custodian	The New Zealand Guardian Trust Company Limited	Responsible for supervising the performance of our duties. Also holds the funds' assets on trust.	
Administration managers	Trustees Executors Limited	Provides registry administration services	
Administration managers	Apex Investment Administration (NZ) Limited	Provides fund administration services	

For more information on the parties involved (including underlying investment managers and related parties) see the SIPO and OMI on Disclose.

8. How to complain

Complaining to us.

If you have any concerns or issues with your investment, contact us first.



0508 972 254

PO Box 695, Wellington 6140

Complaining to the Supervisor.

You can contact the Supervisor.



0800 300 299

The New Zealand Guardian Trust Company Limited Level 6, 191 Queen Street, Auckland 1010 PO Box 274, Auckland 1140

Our dispute resolution scheme.

If you complain to us and reach the end of our internal complaints process without your complaint being resolved, you can contact the Banking Ombudsman Scheme, an independent dispute resolution scheme.

help@bankomb.org.nz

bankomb.org.nz

0800 805 950

Banking Ombudsman Scheme
Freepost 218002, PO Box 25327, Wellington 6140
Level 5, Huddart Parker Building, 1 Post Office Square, Wellington 6011

The Supervisor's dispute resolution scheme.

You can also contact the Supervisor's independent dispute resolution scheme operated by Financial Services Complaints Limited (FSCL) if the Supervisor hasn't been able to resolve your complaint.

complaints@fscl.org.nz

fscl.org.nz

0800 347 257

Financial Services Complaints Limited
PO Box 5967, Lambton Quay, Wellington 6140
Level 4, 101 Lambton Quay, Wellington 6011

You won't be charged a fee.

You won't be charged a fee by us, the Supervisor or either dispute resolution scheme to investigate or resolve your complaint.

9. Where you can find more information

Further information about Westpac KiwiSaver and the funds (for example, the Trust Deed and financial statements) is available on the Disclose website at <u>disclose-register.companiesoffice.govt.nz</u> which contains an offer register and a scheme register (search 'Westpac KiwiSaver' on each).

A copy of any information on Disclose is available on request to the Registrar of Financial Service Providers. You may also obtain a copy of any document on Disclose (for example the SIPO or OMI), and certain other information about Westpac KiwiSaver, on request to BTNZ (for contact details see section 7).

The fund updates can be found on Disclose, or at <u>westpac.co.nz/kiwisaverfundupdates</u>, or obtained on request from BTNZ.

This information is available free of charge.

10. How to apply

If you are a Westpac customer, it's easy to apply in Westpac Online Banking. Otherwise, you can fill in the relevant application form at the back of this PDS. You'll need your IRD number, proof of address and document(s) to verify your identity.

Notes

Application forms for the Westpac KiwiSaver Scheme

These explanatory notes form part of the application forms and will assist you to complete the information required.

There are two Application Forms in this section – one for applicants aged 18 or over and one that can be used to enrol a person aged 17 or under.

It's essential to complete all sections of the relevant Application Form.

Important information - applying on behalf of a minor.

Application Form for applicant aged 17 and under.

Where applying on behalf of a minor under the age of 18, you need to provide documentation that confirms both your own and the child's identity and that you are a guardian of the child (this includes any Oranga Tamariki guardian).

If your current legal name does not appear as a parent on the child's birth certificate (e.g. because you have had a name change or become a parent/guardian during the child's lifetime), then we will require documents that prove that you are the child's guardian - please provide supporting documentation such as a marriage certificate or a guardianship order.

Instructions which apply to both Application Forms.

Section A: Your details.

Please complete all of the information in Section A. It is important to ensure that the correct IRD number is entered for the person applying for membership. You can contact Inland Revenue directly to obtain your IRD number on **0800 227 774**. You must provide your IRD number on your Application Form to join the Westpac KiwiSaver Scheme. If you have provided an incorrect or invalid IRD number, your account may be closed. It's also important to ensure that you notify your correct PIR for tax purposes. If no PIR is selected on your Application Form, a default rate may be applied.

Section B: Funds.

This section of the Application Form allows you to select the Fund(s) you wish to invest in. If you do not complete this section, your contributions will go into the Default Balanced Fund.

Section C: Transfers.

If you wish to transfer your investment in another KiwiSaver scheme to the Westpac KiwiSaver Scheme we will take care of the transfer for you. If you are currently a member of a non-KiwiSaver retirement scheme, please contact the retirement scheme provider directly to arrange the transfer.

Section D: Contribution details.

Employed.

If you are employed, you can select the rate at which you want contributions to be deducted from your after-tax salary or wages by notifying your employer. If no rate is selected, your contributions will be deducted at the default rate – this is currently 3% of your gross salary or wages (but you can choose a higher rate of 4%, 6%, 8% or 10%).

Should you wish to make additional contributions by way of deduction from your bank account, you will need to do this through Westpac Online Banking or by completing the Direct Debit Form (which follows the Application Form) and returning it with your Application Form.

Self-employed or not employed.

If you are not earning salary or wages, you can choose the amount and frequency of your contributions. Should you wish to contribute by way of deduction from your bank account, you will need to do this through Westpac Online Banking or by completing the Direct Debit Form (which follows the Application Form) and returning it with your Application Form.

Section E: Confirmation of identity.

Under the Anti-Money Laundering and Countering Financing of Terrorism Act 2009, we are required to verify your identity.

Acceptable ID documents.

- · Current New Zealand passport (photo and signature page)
- · Current foreign passport and proof of entitlement to permanent residency in New Zealand
- · Current New Zealand photo driver licence
- · Current New Zealand firearms licence
- · Other for a full list of acceptable identification, please visit westpac.co.nz/AML

You can take your ID to any Westpac branch to be verified. If you're mailing your application, please provide a certified copy of the document(s) – see below.

Proof of address.

This can be a utility bill, bank statement, rates notice etc. dated within the last 12 months. For a full list of acceptable documents, please visit **westpac.co.nz/AML**. If you're mailing your application, please provide a certified copy – see below.

What is a "certified copy?"

A certified copy is a copy of an original document on which an Authorised Person (see below) has confirmed it is a true copy of the original.

All certified copies must include:

- · The certifier's name, occupation, signature and date.
- The following wording (or words to this effect):

 "I certify this to be a true copy of the original document as sighted by me on [date]"
- · For identity documents only, add: "and that it represents the true likeness and identity of the individual"

An Authorised Person is:

- · a registered teacher;
- · a registered medical doctor;
- · a chartered accountant:
- · a solicitor or Justice of the Peace;
- · a police officer;
- · a Member of Parliament; or
- any other person authorised by law to administer an oath (see section 9 of the Oaths and Declarations Act 1957).

The Authorised Person cannot be someone who is related to you, is your spouse or partner, or lives at the same address.



Westpac KiwiSaver Scheme Application Form Applicants aged 18 and over

CRS						
		25	Sep	teml	per S	024

- Please print in block capitals and use blue/black pen only.
- Do not use correction fluid (if you make a mistake, cross it out and print your initials beside the correction).

* means compulsory information

The name, date of birth and IRD number you provide on this form must match the details Inland Revenue holds for you.

If the details don't match, Inland Revenue will not be able to process any contributions received through payroll for you.

A. Your details	*I am 18 years or older and my o	· · · · · · · · · · · · · · · · · · ·							
	If you're aged under 18 please fill out the application form for applicants aged 17 and under.								
	Mr Mrs Miss Ms								
	*Name FIRST	MIDDLE		LAST					
	*Home address. To join KiwiSaver	you snould be normally living in NZ (s	ee Joining the scheme in sec	ction 2 for more details).					
	NUMBER & STREET	SUE	URB						
	TOWN/CITY		TCODE						
	*Postal address (if different from	n above)							
	NUMBER & STREET	SUE	URB						
	TOWN/CITY	POS	TCODE						
	Phone	Mol	oile						
	Email								
	*IRD Number	Please contact I	nland Revenue on 0800 227	774 if you need help with your IRD number					
	*Prescribed Investor Rate (PIR)								
	If you are unsure of your PIR, pleas								
	We will add your Westpac KiwiSav	vish to see your account details in	=						
	-	-							
B. Funds	Please choose a Fund or Funds. your contributions go in to the		Fund	% of Contributions					
	If the percentage allocations total less		High Growth Fund Growth Fund						
	portion will be invested in the Default	Balanced Fund. We recommend	Balanced Fund						
	you complete the Westpac KiwiSaver westpac.co.nz/kiwisaver/calculato	ors , or speak to a Westpac Financial	Default Balanced Fund						
	Adviser before selecting your Fund(s).	You can call us on 0508 972 254 .	Moderate Fund						
			Conservative Fund						
			Defensive Conservative Fund						
			Cash Fund						
			Total	100%					
C. Transfers	If you currently have KiwiSaver	savings with another provider, 1	hen please write the nan	ne of their KiwiSaver scheme below.					
	If you don't know who your provider is complete the transfer from the date w								
		whether to transfer to the Westpac	9	k UK tax advice and speak to a Westpac possible you may remain liable for a UK					
D. Contribution	If you're employed, KiwiSaver cor	ntributions will be deducted autor	matically from your after-ta	ax pay unless:					
details	· if you are already a KiwiSaver member, Inland Revenue has granted you a savings suspension which remains in effect, or								
	 if you are a KiwiSaver member aged 65 or older, you have given your employer a non-deduction notice. Make sure you tell your employer your contribution rate by completing a KiwiSaver deduction form (these are available from your 								
	employer or from <u>ird.govt.nz</u> - search 'KS2 form'). If you don't choose a rate and are currently required to contribute, your contribution rate will be 3% of before-tax pay.								
	Important - If you are a member of another workplace savings scheme you should check with your employer or adviser before joining KiwiSaver so you are aware of any effects joining KiwiSaver will have on your existing arrangements.								
	You can also make regular or l	ump sum contributions directl	y to the Westpac KiwiSa	ver Scheme.					
	Lump Sum Contribution. You can make voluntary lump su Westpac branch.	um payments direct to your Wes	tpac KiwiSaver account th	nrough Online Banking or at any					
	Regular Contribution. Please complete the details belo	ow and the attached Direct Debi	t Form:						
	Amount \$			commencing DD / MM / YYYY					

Contribution frequency Fortnightly Monthly Other PLEASE SPECIFY

E. Confirmation of	We are req	uired by law to	verify the ic	lentity	of cust	omers	s. Pleas	e com	plete e	ither part A	or part B of thi	is section, th	nen go to s e	ection F.
identity	A. If you a	are an existing												
	section					1								
	0 3 Bank	Branch	Accoun	t Numbe	er			UFFIX						
	OR B. If you a	are new to Wes	stnac to h	e set II	n nlea	se tak	e this	annlic	ation	form and th	ne following de	ncuments ir	nto any W	estnac
	branch	to be verified ation forms sec	or, if you a											
	O cu	current passport (for non-New Zealand passports, please also provide proof of entitlement to permanent residency) or current New Zealand photo driver licence												
	or	\sim		-										
	or or	~	t New Zeal					ration	nless	e visit wes	tpac.co.nz/AN	41		
	and (_			-				-		nt, rates notice	_	the last 10	months)
	_	ist of acceptal	-	-							nt, rates notice	etc. Within	tile tast 12	monunsj.
		mailing your a		-		_				_	age of applica	ation forms	section).	
F. Signature and		this Application F								cy Statemen				
acknowledgements	Statement the terms a Westpac Ki (held on d i	nderstood the W dated 25 Septem and conditions se iwiSaver Scheme isclose-register iwiSaver Scheme	nber 2024 (Pet out in the la t, this Applica companies	DS). You PDS and ation Fo office.g	agree to the agree	to be b ist Dee any re	ound bed for the gister e	y e ntry	the fut relatin of the	ture, will be co ig to the admi Westpac Kiwi	nation you provio ollected and hel inistration, mark iSaver Scheme a ether in New Zea	d by the Mana eting, operati nd compliand	ager for pur ion and mar ce with any l	rposes nagement laws, rules
	1. You me	eet the eligibility of e (see section 2 ".	criteria for jo	ining th	e Westp	oac Kiw	viSaver		the fol	lowing perso		lisclosed to, a	nd held and	d used by,
	deposit ABN 33 of the V You und	vestments in the ts with, or other l 007 457 141, Wes Westpac group of derstand that no	iabilities of, 'stpac New Z f companies member of	Westpa ealand I (togeth the Wes	c Bankir Limited er the V stpac Gr	ng Corp or any Vestpa roup, n	poration member c Group or the	n er o).	theanyInliFinany	e Supervisor of y member of and Revenue nancial Marke y other perso	ts Authority In or entity wher	oup		or the
	guarant Scheme to inves	isor, BTNZ as ma tees the perform e or the repayme stment and other nts and loss of in	ance or retu nt of any cap risks, includ	rns of th oital. Yo ding pos	ne West ur inves ssible de	pac Ki stment	wiSaver is subje	ect	Your p memb financ	er of the Wes ial opportunit	mation may also stpac Group to k ties, products ar	eep you infor nd services of	med about of the Manage	other er or of
	from ar supervi of your have co	re applying to tra nother retirement isor of your curre personal informator ompared the feat ac KiwiSaver Sche	t scheme, yo nt scheme t ation necess ures of your	ou autho o provic ary to c current	orise the de the M ompleto scheme	e mana lanage e the tr e with	ger and r with a ransfer.	ny You	by any unsub Your p disclos	other electronscribe facility bersonal information	o member, incluctionic means. Any mation may other ance with Westrate at westpac.co	marketing en erwise be coll pac's Privacy F	nail will incli ected, used Policy (availa	ude an I and
	4. Choosing the Man or imply personal	ng which Fund(s) nager nor the Sup ying that your ch al circumstances ou to the Manage	to invest in pervisor is to osen Fund(s s. Your choic	is your r be rega is (or a	espons arded a ire) app	ibility a s repre ropriat	esenting e for yo	g ur	You ha have s section used t	ave the right to supplied, by co n 7 of the PDS	o access and co ontacting the Ma S. Any update to er information he	rrect the pers anager at the your persona	sonal inform address set Il informatio	t out in on may be
	informa receive Westpa	unager and any of ation and commu instructions fror ac KiwiSaver Sche ation Form (as up	inications to m, you in rela eme using th	, and are ation to e conta	e autho your inv ct detai	rised to restme	o ent in th							
	relation will be v informa (as the (includi Statem	extent that such in to your member visible in your Weation and commu- case may be) in I ing Annual Report ients, notices and Westpac Online	rship of the vestpac Onlin unications from respect of the rts, Annual N	Westpade Bankir om the Nestpale Westpale Dember Dember	c KiwiSa ng. You a Manage pac Kiw Statem nts) bei	aver Scl also co r or the iSaver ents, A ng pro	heme onsent t e Super Scheme Annual T vided to	visor e ax						
		ve read and agree	e to the Priva	acy State	ement.									
	Signature									Dat	te DD / MM ,	YYYY		
		signing under P ey and a copy of						rtified	Сору	(see first pa	ge of applicat	ion forms se	ection) of t	:he Power
Please return your cor	mpleted ap	plication form	n to any W	estpa	c bran	ch or	post t	o: We :	stpac	KiwiSaver	Scheme, PO	Box 695, V	Vellingto	n 6140.
Westpac staff det	ails	Staff Name									Staff Numb	oer	\Box	
,			is compliant	for the n	ourposes	s of the	AML/CF	T Act.			Branch Numb		寸	
			ions/correcti		•		-		nt.					
		All ID + pr	oof of addres	s docum	ents hav	ve been	verifie	l/certifi	ied and I	loaded into Sa	les Customer (As	sist).		



Westpac KiwiSaver Scheme Application Form Applicants aged 17 and under

CRS						
		25	Sep	teml	ber 2	024

- Please print in block capitals and use blue/black pen only.
- Do not use correction fluid (if you make a mistake, cross it out and print your initials beside the correction)

The name, date of birth and IRD number you provide on this form must match the details Inland Revenue holds for you.

Oranga Tamariki guardian if applicable)

c. Proof of address for one parent/guardian (or one

and print your initia means compulsory ir		contributions received through payroll for you.							
A. Your details	*My date of birth is DD / MM / YYYY	○Mr (Mrs Miss Ms Other	PLEASE SPECIFY					
	*Name FIRST M	IDDLE	LAST						
	*Home address. To join KiwiSaver you should be normally li	ving in NZ (see 'Jo	pining the scheme' in section 2 for more	e details).					
	NUMBER & STREET	SUBURB	TOWN/CITY	POSTCODE					
	*Postal address (if different from above)		,						
	NUMBER & STREET	SUBURB	TOWN/CITY	POSTCODE					
	Phone Mobile	Ema	,						
			Revenue on 0800 227 774 if you need	d b a la contra con IDD acceptance					
	*Prescribed Investor Rate (PIR) 10.5% 17.5% (If you are unsure of your PIR, please refer to section 6 – W We will add your Westpac KiwiSaver Scheme account to Please tick here if you do not wish to see your account	28% /hat taxes will yo Westpac Online	ou pay? e Banking.	апеф житуби пълитьет.					
3. Funds	Please choose a Fund or Funds. If you don't make a choi	ce, your Fu	ınd	% of Contributions					
	contributions go in to the Default Balanced Fund.		gh Growth Fund						
	If the percentage allocations total less than 100%, the remaining portion invested in the Default Balanced Fund. We advise you to speak with a We	estpac <u>Gr</u>	owth Fund						
	Financial Adviser before selecting your Fund(s). You can call us on 0508		lanced Fund Fault Balanced Fund						
		_	oderate Fund						
			onservative Fund						
			efensive Conservative Fund						
				100%					
). Contribution details	If you don't know who your provider is, we will still process the transfer. If you're employed, KiwiSaver contributions will be deducted in the west of the west o	ted automatica	ally from your after-tax pay unless (in on which remains in effect.	you are already a					
	employer or from ird.govt.nz - search 'KS2 form'). If you don't choose a rate and are currently required to contribute, your contribution rate will be 3% of before-tax pay.								
	You can also make regular or lump sum contributions directly to the Westpac KiwiSaver Scheme.								
	Lump Sum Contribution. You can make voluntary lump sum payments direct to your Westpac KiwiSaver account through Online Banking or at any Westpac branch.								
	Regular Contribution. Please complete the details below and the attached Direct Debit Form:								
	Amount \$ commencing DD / MM / YYYY								
	Contribution frequency Fortnightly Monthly	y Other PL	EASE SPECIFY						
Confirmation of	We are required by law to verify the identity of customer	S.							
identity	Parents/guardians: If you are not named on the app applicant's birth certificate) you need to provide addition								
	Applicants aged 15 and under. (Please attach)	Арр	plicants aged 16 and 17. (Please a	ttach)					
	A. A certified copy (see first page of application section) of the applicant's birth certificate (if in English, a translated copy must also be provided and	it's not ded), B. ('s not section) of the applicant's birth certificate ed), English, a translated copy must also be provided by the certified copy (see first page of applications).						
	B. A certified copy (see first page of application section) of ID for all parents/guardians (or one		section) of ID for one parent/guardian (or one Oranga Tamariki guardian if applicable), and						

Oranga Tamariki guardian if applicable), and

c. Proof of address for all parents/guardians (or one

Oranga Tamariki guardian if applicable)

F. Signature and acknowledgements

By signing this Application Form you confirm that you have received, read and understood the Westpac KiwiSaver Scheme Product Disclosure Statement dated 25 September 2024 (PDS). You agree to be bound by the terms and conditions set out in the PDS and the Trust Deed for the Westpac KiwiSaver Scheme, this Application Form and any register entry (held on disclose-register.companiesoffice.govt.nz) relating to the Westpac KiwiSaver Scheme. You also confirm that:

- You meet the eligibility criteria for joining the Westpac KiwiSaver Scheme (see section 2 "Joining the scheme").
- 2. Your investments in the Westpac KiwiSaver Scheme are not bank deposits with, or other liabilities of, Westpac Banking Corporation ABN 33 007 457 141, Westpac New Zealand Limited or any member of the Westpac group of companies (together the Westpac Group). You understand that no member of the Westpac Group, nor the Supervisor, BTNZ as manager (the Manager) or any other person, guarantees the performance or returns of the Westpac KiwiSaver Scheme or the repayment of any capital. Your investment is subject to investment and other risks, including possible delays in withdrawal payments and loss of income or principal invested.
- 3. If you are applying to transfer to the Westpac KiwiSaver Scheme from another retirement scheme, you authorise the manager and/or supervisor of your current scheme to provide the Manager with any of your personal information necessary to complete the transfer. You have compared the features of your current scheme with those of the Westpac KiwiSaver Scheme before deciding to transfer.
- 4. Choosing which Fund(s) to invest in is your responsibility and neither the Manager nor the Supervisor is to be regarded as representing or implying that your chosen Fund(s) is (or are) appropriate for your personal circumstances. Your choice of Fund(s) is a binding direction from you to the Manager.
- 5. The Manager and any of its related companies can provide information and communications to, and are authorised to receive instructions from, you in relation to your investment in the Westpac KiwiSaver Scheme using the contact details set out in your Application Form (as updated by you from time to time).

- 6. To the extent that such functionality is available, information in relation to your membership of the Westpac KiwiSaver Scheme will be visible in your Westpac Online Banking. You also consent to information and communications from the Manager or the Supervisor (as the case may be) in respect of the Westpac KiwiSaver Scheme (including Annual Reports, Annual Member Statements, Annual Tax Statements, notices and any other documents) being provided to you via Westpac Online Banking, or by email or any other electronic means.
- 7. You have read and agree to the Privacy Statement.

Privacy Statement.

The personal information you provide in this Application Form, or in the future, will be collected and held by the Manager for purposes relating to the administration, marketing, operation and management of the Westpac KiwiSaver Scheme and compliance with any laws, rules and regulations whether in New Zealand or in any other country.

Your personal information may be disclosed to, and held and used by, the following persons:

- · the Administration Managers
- \cdot $\;$ the Supervisor of the Westpac KiwiSaver Scheme
- · any member of the Westpac Group
- Inland Revenue
- Financial Markets Authority
- any other person or entity where it is relevant to do so for the purposes set out above.

Your personal information may also be used by the Manager or any member of the Westpac Group to keep you informed about other financial opportunities, products and services of the Manager or of any Westpac Group member, including by email, by text message or by any other electronic means. Any marketing email will include an unsubscribe facility. Your personal information may otherwise be collected, used and disclosed in accordance with Westpac's Privacy Policy (available on the Westpac website at westpac.co.nz/privacy).

You have the right to access and correct the personal information you have supplied, by contacting the Manager at the address set out in section 7 of the PDS. Any update to your personal information may be used to update other information held about you by any member of the Westpac Group.

For applicants aged 15 years and under.

For applicants aged 15 years and under, please ensure ALL birth parents / legal guardians (or one Oranga Tamariki guardian if any) sign:

I/We confirm that I/we am/are the birth parents / legal guardians (OR that I am an Oranga Tamariki guardian) of the person named in Section (A). I/we confirm that I/we have read and accept the above acknowledgements, and I/we am/are authorised to sign this Application Form, for and on behalf of the person named in Section (A).

Parent / Guardian Signature 1

Signature	Date DD / MM / YYYY
Name FIRST	
LAST	
Date of Birth DD / MM / YYYY	
Phone	
Parent / Guardian Signature 2	
Parent / Guardian Signature 2 Signature	Date DD / MM / YYYY
	Date DD / MM / YYYY
Signature	Date DD / MM / YYYY
Signature Name FIRST	Date DD / MM / YYYY

For applicants aged 16 and 17.

For applicants aged 16 or 17 years the person named in Section (A) must sign together with at least one birth parent / legal guardian (or one Oranga Tamariki guardian if any):

Signature of applicant

Signature
Date DD / MM / YYYY
I confirm that I am the birth parent / legal guardian (OR that I am an Oranga Tamariki guardian) of the person named in Section A. I confirm that I have read and accept the above acknowledgements, and I am authorised to sign this Application Form, for and on behalf of the person named in Section A.
Parent / Guardian Signature
Signature
Date DD / MM / YYYY
Name FIRST
LAST
Date of Birth DD / MM / YYYY
Phone

Please return your completed application form to any Westpac branch or post to: Westpac KiwiSaver Scheme, PO Box 695, Wellington 6140.

Applicant is compliant for the purposes of the AML/CFT Act. All alterations/corrections have been initialed by the Applicant/guardian(s). All ID + proof of address documents have been verified/certified and loaded into Sales Customer (Assist).	Westpac staff details	Staff Name	Staff Number	
		Applicant is compliant for the purposes of the AML/CFT Act.	Branch Number	
All ID + proof of address documents have been verified/certified and loaded into Sales Customer (Assist).		All alterations/corrections have been initialed by the Applicant/guardian(s).		
		All ID + proof of address documents have been verified/certified and loaded into Sales Customer (Assist).		



Westpac KiwiSaver Scheme Direct Debit Form

Instead of a direct debit, you can set up an automatic payment for any amount and frequency using internet banking. With automatic payments, you don't need to fill out forms and you can make changes yourself (at any time) to your payments and their frequency.

Mr Mrs Mis	s Ms Other (please specify)		
Name FIRST	MIDDLE	LAST	
Member IRD number		Member number (if exis	sting) K S
I wish to (please tick or	e):		
Set up a new or am	end an existing regular contribution		
Change the bank a	count my current regular contributions ar	e coming from	
Cancel my existing	direct debit		
2. Payment details			•
Contribution amount \$		Start date DDD M	MYYY
Frequency (please specif	y) Weekly Fortnightly Montl	nly	
3. Authority to accept	lirect debits		Authority to accept Direct Debits
Name on my account to	(Not to operate as an assignment or agreement)		
Name of my bank:			AUTHORISATION CODE
Account number Bank	Branch Account number	Suffix	0 3 1 5 5 8 7 (User number)
code specified on this authorized lywe agree that this authorized that the sauthorized representation of the	o debit my account with the amounts of dire hority in accordance with this authority unt rity is subject to: onditions that relate to my account, and		Nominees Limited (the 'initiator') with the authorisati
Information to appear	n my/our bank statement		
K I W I S A Payer particulars	V E R Payer code		Payer reference
Customer signature		Name	Date DD / MM / YYY
Customer signature		Name	Date DD / MM / YYY
Approved 1558	Westpac use only Original - Send to KiwiSaver team, Level 4 Citysic Copy - Forward to initiator if requested.	de, Westpac on Takutai Square, 53 Galw	vay Street, Auckland.
08 24	Date received: Recorded by: DD / MM / YYYY	Checked	by:

Specific conditions relating to notices and disputes.

- 1. I may ask my bank to reverse a direct debit up to 120 calendar days after the debit if:
 - · I don't receive written notice of the amount and date of each direct debit from the initiator, or
 - · I receive written notice but the amount or the date of debiting is different from the amount or the date specified on the notice.
- 2. The initiator is required to give me written notice of the amount and date of each direct debit no less than 10 calendar days before the date of the debit.
- 3. If the bank dishonours a direct debit but the initiator sends the direct debit a second time within 5 business days of the original direct debit, the initiator is not required to notify me a second time of the amount and date of the direct debit.

