



# Fund Update

for the quarter ended 31 March 2025

This fund update was first made publicly available on 1 May 2025

### What is the purpose of this update?

This document tells you how the AMP Aggressive Fund has performed and what fees were charged. The document will help you to compare the fund with other funds. AMP Wealth Management New Zealand Limited prepared this update in accordance with the Financial Markets Conduct Act 2013. This information is not audited and may be updated.


# Description of this fund

The fund has a well-diversified portfolio that aims to provide growth, primarily through holding growth assets with a low allocation to income assets. The fund aims to achieve high returns, in exchange there will be larger movements up and down in the value of your investments.

| Total value of the fund         | \$909,902,475  |  |
|---------------------------------|----------------|--|
| Number of investors in the fund | 29603          |  |
| The date the fund started       | 1 October 2007 |  |

#### What are the risks of investing?

Risk indicator for the AMP Aggressive Fund:



The risk indicator is rated from 1 (low) to 7 (high). The rating reflects how much the value of the fund's assets goes up and down. A higher risk generally means higher potential returns over time, but more ups and downs along the way.

 $To help you clarify your own attitude to risk, you can seek financial advice or work out your risk profile at {\it sorted.org.nz/tools/investor-profiler}.$ 

Note that even the lowest category does not mean a risk-free investment, and there are other risks that are not captured by this rating.

This risk indicator is not a guarantee of a fund's future performance. The risk indicator is based on the returns data for the past 5 years. While risk indicators are usually relatively stable, they do shift from time to time. The risk indicator will continue to be updated in future fund updates.

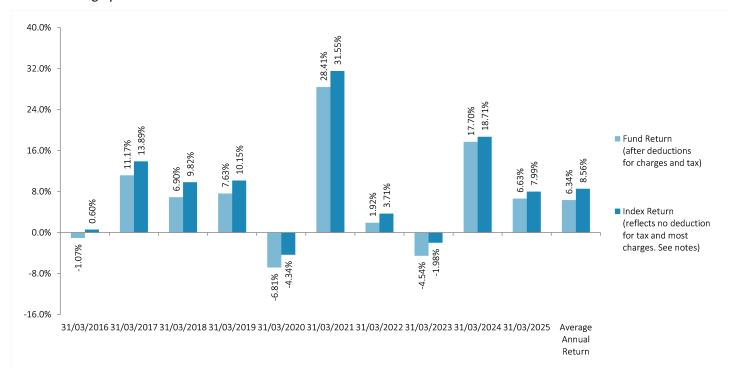
See the product disclosure statement (PDS) for more information about the risks associated with investing in this fund.

#### How has the fund performed?

|  | Average over past 5 years <sup>1, 2</sup> | Past year |
|--|---|-----------|
| Annual return (after deductions for charges and tax)                   | 9.41%                                     | 6.63%     |
| Annual return (after deductions for charges but before tax)            | 10.35%                                    | 7.32%     |
| Market index annual return (reflects no deduction for charges and tax) | 11.38%                                    | 7.99%     |

The market index annual return is based on a composite index, calculated using the target investment mix weightings of the underlying market indices that the fund invests into. Additional information about the market index is available on the offer register at disclose-register.companiesoffice.govt.nz. Index disclaimers can be found on the AMP website at amp.co.nz/indexdisclaimers.

# Annual return graph<sup>1, 2</sup>



This shows the return after fund charges and tax for each of the last 10 years ending 31 March. The last bar shows the average annual return for the last 10 years, up to 31 March 2025.

**Important:** This does not tell you how the fund will perform in the future.

Returns in this update are after tax at the highest prescribed investor rate (PIR) of tax for an individual New Zealand resident. Your tax may be lower.

## What fees are investors charged?

Investors in the AMP Aggressive Fund are charged fund charges. In the year to 31 March 2024 these were:

|  | % of net asset value  |
|--|---|
| Total fund charges (estimated) <sup>3</sup>                          | 0.78%   |
| Which are made up of -   |   |
| Total management and administration charges (estimated)              | 0.78%   |
| Including -  |   |
| Manager's basic fee  | 0.68%   |
| Other management and administration charges (estimated) <sup>4</sup> | 0.10%   |
| Total performance-based fees   | 0.00%   |
| Other charges  | Dollar amount per investor or description of how charge is calculated |
| Member fee   | \$23.40   |

Different member fees or fee rebates may apply to some members. Any different fees or rebates will be set out in the Member Booklet or supplement, if applicable, which you can request from your Adviser.

Investors may also be charged individual action fees for specific actions or decisions (for example, for withdrawing from or switching funds). See the 'Other Material Information' document on the entry relating to the offer of interests in the AMP KiwiSaver Scheme maintained on the offer register (disclose-register.companiesoffice.govt.nz) for more information about those fees.

Small differences in fees and charges can have a big impact on your investment over the long term.

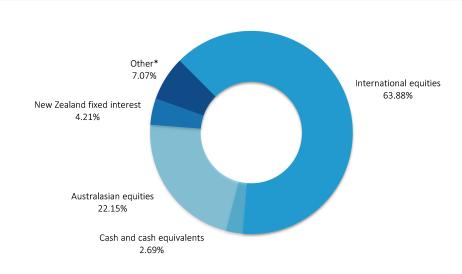
#### Example of how this applies to an investor

Craig had \$10,000 in the fund at the start of the year and did not make any further contributions. At the end of the year, Craig received a return after fund charges were deducted of \$663.00 (that is 6.63% of his initial \$10,000). Craig also paid \$23.40 in other charges. This gives Craig a total return after tax of \$639.60 for the year.

## What does the fund invest in?

# Actual investment mix<sup>5</sup>

This shows the types of assets that the fund invests in.



## **Target investment mix**

This shows the mix of assets that the fund generally intends to invest in.

| Asset Type                   | Allocation |
|------------------------------|------------|
| Cash and cash equivalents    | 2.00%      |
| New Zealand fixed interest   | 5.50%      |
| International fixed interest | 0.00%      |
| Australasian equities        | 22.00%     |
| International equities       | 63.50%     |
| Listed property              | 0.00%      |
| Unlisted property            | 0.00%      |
| Commodities                  | 0.00%      |
| Other*                       | 7.00%      |

<sup>\*</sup>Other includes direct and listed infrastructure assets.

# Top 10 investments<sup>5</sup>

|    | Name   | Percentage<br>of fund<br>net assets | Asset Type                | Country       | Credit rating (if applicable) |
|----|--|-------------------------------------|---------------------------|---------------|-------------------------------|
| 1  | Fisher & Paykel Healthcare Corporation Limited | 2.70%                               | Australasian equities     | New Zealand   | N/A                           |
| 2  | Apple Inc                                      | 2.69%                               | International equities    | United States | N/A                           |
| 3  | NVIDIA Corp                                    | 2.17%                               | International equities    | United States | N/A                           |
| 4  | Microsoft Corp                                 | 2.15%                               | International equities    | United States | N/A                           |
| 5  | Auckland International Airport Limited         | 1.92%                               | Australasian equities     | New Zealand   | N/A                           |
| 6  | BNP USD Account                                | 1.84%                               | Cash and cash equivalents | United States | N/A                           |
| 7  | Amazon.com Inc                                 | 1.47%                               | International equities    | United States | N/A                           |
| 8  | Infratil Limited                               | 1.40%                               | Australasian equities     | New Zealand   | N/A                           |
| 9  | Contact Energy Limited                         | 1.03%                               | Australasian equities     | New Zealand   | N/A                           |
| 10 | Meridian Energy Limited                        | 1.00%                               | Australasian equities     | New Zealand   | N/A                           |
|    |  |                                     |                           |               |                               |

The top 10 investments make up 18.37% of the fund.

#### Currency hedging

The fund will (or will invest in underlying funds that will) target:

- fully hedging foreign currency exposure from International fixed interest and Australasian equities;
- hedging foreign currency exposure from International equities Developed markets at 60% hedged to New Zealand dollars; and
- not hedging foreign currency exposure from International equities Emerging markets.
- a range of foreign currency hedging may be used at the discretion of the Manager Other Direct infrastructure.

#### Key personnel

This shows the directors and employees who have the most impact on the investment decisions of the fund.

| Name          | Current<br>position                         | Time in current position | Other current position                                  | Time in<br>other current<br>position |
|---------------|---|--------------------------|---|--------------------------------------|
| Jeff Ruscoe   | Investment Committee,<br>Member(Chairman)   | 6 years and<br>0 months  | Managing Director,<br>AMP Wealth Management New Zealand | 2 years and<br>11 months             |
| Mark Ennis    | Investment Committee,<br>Member             | 4 years and<br>8 months  | Managing Director, AdviceFirst Limited                  | 5 years and<br>1 month               |
| Justin Boyes* | Investment Committee,<br>Member             | 0 years and<br>3 months  | GM, Retail Customer                                     | 2 years and<br>7 months              |
| Aaron Klee*   | Investment Committee,<br>Member             | 0 years and<br>3 months  | GM, Investment Management and Services                  | 2 years and<br>7 months              |
| Craig Stobo*  | Investment Committee,<br>Independent Member | 1 year and<br>5 months   | Chairman, Financial Markets Authority                   | 0 years and<br>10 months             |

<sup>\*</sup>Have not been named in previous fund update.

#### **Further information**

You can also obtain this information, the PDSs for the AMP KiwiSaver Scheme, and some additional information from the offer register at disclose-register.companiesoffice.govt.nz.

#### **Notes**

- From 12 July 2021, AMP Wealth Management New Zealand Limited (AMPWM) took over from AMP Capital Investors (New Zealand) Limited (AMP Capital), now known as Macquarie  $Asset\ Management\ (NZ)\ Limited\ (Macquarie), as the underlying\ fund\ manager\ for this\ fund.\ The\ fund\ performance\ in\ the\ table\ shows\ fund\ performance\ which\ relates\ to\ both\ AMPWM$ (with support from BlackRock Investment Management (Australia) Limited) and AMP Capital, now known as Macquarie.
- For the "Average over past 5 years" period in the table and period ending 31/03/2022 in the graph, we have used a composite index to calculate market index returns. For periods in the graph prior to the period ending 31/03/2022, the market index returns have been calculated with reference to a composite index or appropriate market index. The composite index is calculated using the target investment mix weightings of the underlying market and peer group indices for the asset classes that the fund invested into. A composite index may be a less reliable indicator of performance than an appropriate market index. The return for the market index reflects no deduction for fund charges, trading expenses and tax, and the return for the peer group index reflects deductions for fund charges and trading expenses, but before tax.
- The total fund charges are inclusive of any applicable GST.
- The other management and administration charges include estimates of underlying fund charges provided by underlying fund managers.
- The actual investment mix and top ten investments have been calculated excluding cash and cash equivalents held for operational purposes.

Phone 0800 267 5494 **Email** kiwisaver@amp.co.nz Web

amp.co.nz

Follow Us On flin

Want to know more?

For more information about the Scheme, please visit amp.co.nz/kiwisaver, contact us on 0800 AMP KIWI (0800 267 5494) or talk to your Adviser today.