SHARESIES KIWISAVER SCHEME

Investment Options Supplement

19 June 2025

Issuer: Sharesies Investment Management Limited



This Investment Options Supplement is provided by Sharesies
Investment Management Limited under an exemption that the
Sharesies KiwiSaver Scheme has from some of the requirements of the
Financial Markets Conduct Act 2013 and Financial Markets Conduct
Regulations 2014. You can find a copy of the exemption notice on
FMA's website at https://www.fma.govt.nz/business/legislation/exemptions/financial-markets-conduct-sharesies-kiwisaver-scheme-exemption-notice-2025/

CONTENTS

General	3
Understanding the risk indicator	3
What are the fees?	4
Investment Options	5
Base Funds	5
Self Select Fund	6

01. General

The purpose of this document is to provide you with important information on the investment options that Sharesies Investment Management Limited (SIML) offers to members of the Sharesies KiwiSaver Scheme.

This document should be read with the Product Disclosure Statement. Investment options include a range of funds that provide exposure to investments such as New Zealand and US equities and managed funds.

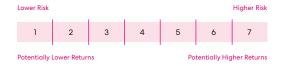
The annual fund charges are calculated as a percentage of the net asset value and include GST.

The investment options are grouped by underlying asset class.

02. Understanding the risk indicator

Managed funds in New Zealand must have a standard risk indicator. The risk indicator is designed to help investors understand the uncertainties both for loss and growth that may affect their investment. You can compare funds using the risk indicator.

The risk indicator is rated from 1 (low) to 7 (high). The rating reflects how much the value of the fund's assets goes up and down (volatility). A higher risk generally means higher potential returns over time, but more ups and downs along the way.



To help you clarify your own attitude to risk, you can seek financial advice or work out your risk profile at <u>sorted.org.nz/tools/investor-kickstarter</u>.

Note that even the lowest category does not mean a risk-free investment, and there are other risks (described under the heading "Other specific risks" in the Product Disclosure Statement) that are not captured by this rating.

This risk indicator is not a guarantee of a fund's future performance. The risk indicator is based on the returns data for the 5 years to 30 April 2025. While risk indicators are usually relatively stable, they do shift from time to time. You can see the most recent risk indicator in the latest fund update for this fund.

See **section 4 "Investment Options"** on page 5 for risk indicator for each investment option. The risk indicator for each self select investment option has been calculated and filled in using a framework that SIML has approved for the calculation of self select investment option risk indicators. Risk indicators for self select investment options have been calculated using weekly returns of the underlying investments for up to 5 years, where the underlying investment has not been in existence for at least 2 years the maximum risk indicator of 7 is applied.

03. What are the fees?

Administration fee

This is paid to us for the operation of the Self Select Fund and is included in the Annual fund charges. There is no Administration fee for the Base Funds as in some cases we are remunerated by the underlying fund managers.

	Annual fund charges (incl. GST)
Sharesies Self Select Fund	O.15% ¹

Self select investment options that invest in underlying funds may also have fees (including performance-based fees), and expenses which are charged by the manager of that fund. These fees and expenses will be reflected in the fund's unit price and may therefore indirectly affect your returns.

Base Fund annual fund charges (% of net asset value)

	Annual fund charges (incl. GST)
Sharesies Pathfinder Ethical Growth Fund	1.32%²
Sharesies Superlife Growth Fund	0.51%²
Sharesies Pie Global Growth 2 Fund	1.52%²
Sharesies Milford Aggressive Fund	1.15% ²
Sharesies Superlife Balanced Fund	0.50%²
Sharesies US500 Fund	0.09%²
Sharesies Superlife Conservative Fund	0.47%²

² Base Fund annual fund charges include an estimate of applicable underlying fund charges.

The fund charges represent our best estimates of the fees and expenses that will be charged to each Fund. These have been estimated using information provided by the underlying fund managers and by reference to each underlying fund's disclosure documents.

The fund charges are deducted from and reflected in the value of each Fund. The fund charges include all normal day-to-day fund costs and expenses including the fees and charges charged by the Supervisor, custodian and other service providers. They also include the fees and costs charged by any other funds we invest in.

Sharesies Investments may be remunerated by the underlying fund managers.

Transaction fees

When you buy or sell units in the Self Select Fund, you will be charged a transaction fee. This fee will be deducted from the buy or sell amount and is paid to us.

There is no GST charged on transaction fees.

	Transaction fee
Sharesies Self Select Fund	1% for amounts up to \$1,000 plus 0.1% for amounts above \$1,000

Currency exchange fees

When currency is converted to buy or sell units in a fund, you will be charged a currency exchange fee. We always use any available funds in the transaction currency before exchanging money. This fee will be deducted from the buy or sell amount and is paid to us.

There is no GST charged on currency exchange fees.

	Currency exchange fee
Sharesies US500 Fund Sharesies Self Select Fund	0.50%

Example of how fees apply to an investor

Katy invests \$10,000 in a mix of one Base Fund (\$7,000) and investment options within the Self Select Fund (\$3,000).

They are charged a Transaction fee when the funds are invested in the Self Select Fund of \$30 (1% of \$3,000).

This brings the starting value of their investment to \$9,970.

They are then charged an Administration Fee on the actual amount invested in the Self Select Fund, which works out to \$4.50 (0.15% of \$3,000).

They are charged an Annual fund charge on the Base Fund, which works out to \$92.40 (1.32% of \$7,000).

These fees might be more or less if their account balance has increased or decreased over the year and are dependent on the type of investment they have selected.

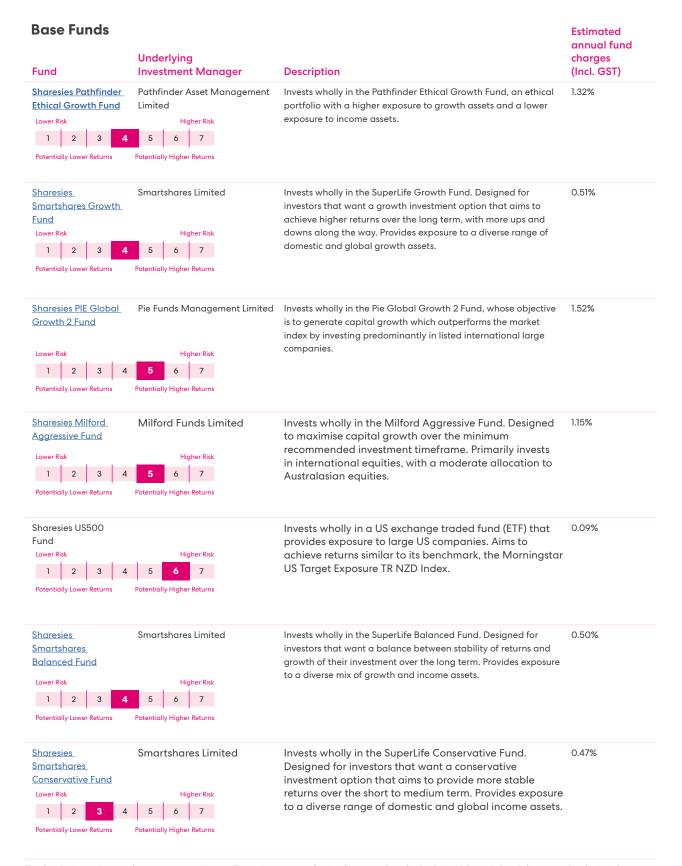
Estimated total fees for the year

Transaction fees (Self Select Fund) *: \$30 Administration Fee (Self Select Fund): \$4.50 Annual fund charge (Base Funds): \$92.40

*These fees will change depending on how often Katy buys or sells units in the Self Select Fund. When you buy or sell units in the Self Select Fund, any transaction fees applicable at that time will be a cost to you. Katy may also be charged currency exchange fees if they buy or sell units in other currencies.

If Katy's investment options include funds/ETFs, Katy may be subject to underlying fund fees and expenses. This example may not be representative of the actual fees you may be charged.

04. Investment Options

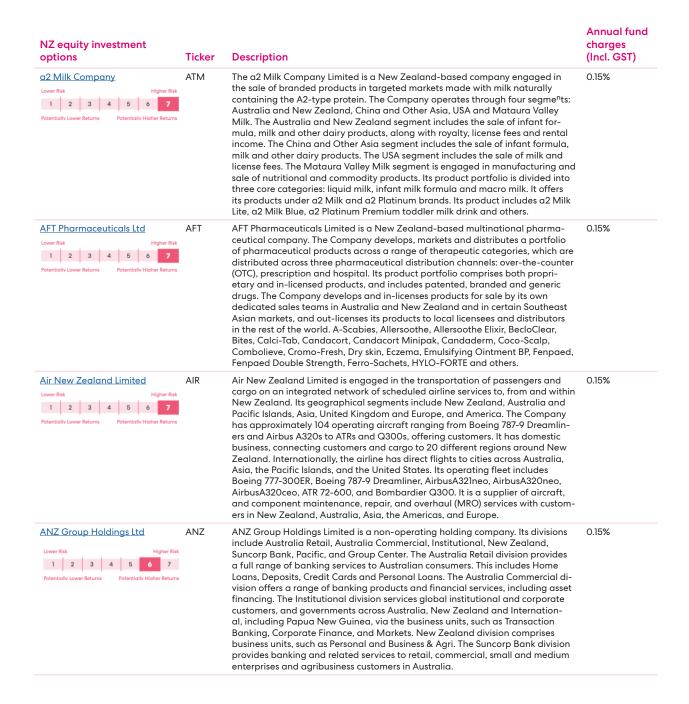


The funds do not have a five-year return history. The risk indicators for the Sharesies Pathfinder Ethical Growth Fund, Sharesies Pie Global Growth 2 Fund, Sharesies Smartshares Growth Fund, Sharesies Smartshares Balanced Fund, Sharesies Smartshares Conservative Fund were prepared using market index returns for the period 1 May 2020 to 30 April 2023, and actual returns for the period 1 May 2023 to 30 April 2025. The risk indicator for the Sharesies Milford Aggressive Fund was prepared using market index returns for the period 1 May 2020 to 31 March 2024, and actual returns for the period 1 April 2024 to 30 April 2025. The risk indicator for the Sharesies US500 Fund was prepared using market index returns for the period 1 May 2020 to 31 March 2025, and actual returns for the period 1 April 2025 to 30 April 2025. Accordingly, the risk indicators may provide a less reliable indicator of the potential future volatility of each fund.

Self Select Fund

Underlying asset class	Fund charges	Individual action fees
Equities & Exchange Traded Funds (ETFs)	Administration fee 0.15% p.a.*	Transaction fee 1% for amounts up to \$1,000 plus 0.1% for amounts above \$1000.
		Currency exchange fee 0.50%.

*Self select investment options that invest in underlying funds may also have fees and expenses which are charged by the manager of that fund, these fees and expenses are included in the annual fund charges set out in the table below.



NZ equity investment options	Ticker	Description	Annual func charges (Incl. GST)
Goodman Property Trust Lower Risk Higher Risk 1 2 3 4 5 6 7 Potentially Lower Returns Potentially Higher Returns	GMT	Goodman Property Trust is a New Zealand-based company, which is a warehouse and logistics space provider. In New Zealand, the Company owns, develops and manages urban logistics space. The Company's invested properties include Highbrook Business Park, East Tamaki; Savill Link, Otahuhu; M20 Business Park, Manukau; The Gate Industry Park, Penrose; and Westney Industry Park, Mangere. The Company's customers include New Zealand Post, Mainfreight, DHL, Freightways, Officemax, Coda, Fletcher Building, Cotton On Clothing, Linfox, Supply Chain Solutions, Toll, Steel & Tube, Turners & Growers, Frucor Suntory, Asaleo Care, Viridian Glass, Metroglass, NCI Packaging, Cottonsoft, and Ingram Micro. The Company operates in key consumer markets in 14 countries across Asia Pacific, Europe and the Americas.	0.15%
Hallenstein Glasson Holdings Limited Lower Risk 1 2 3 4 5 6 7 Potentially Lower Returns Potentially Higher Returns	HLG	Hallenstein Glasson Holdings Limited is a New Zealand-based retailer of men's and women's clothing in New Zealand and Australia. The Company's segments include Hallenstein Brothers (Hallenstein Bros Ltd (New Zealand) and Hallenstein Brothers Australia Limited (Australia)); Glassons Limited (New Zealand); Glassons Australia Limited (Australia); Hallenstein Properties Limited (New Zealand), and Hallenstein Glasson Holdings Limited-Parent (New Zealand). Its products category includes tops, dresses, pants, denim, linen, swimwear, super soft, and accessories. It offers various types of tops, such as singlets and tanks, t-shirts, shirts and blouses, long sleeve tops, bodysuits, corset tops, fashion tops, shrugs, and jumpers. It provides various types of jeans, such as high rise, low rise, wide leg, straight leg, cargo, and ripped jeans. It also offers various types of coats and jackets, such as blazers, faux leather jackets, puffers, and denim jackets.	0.15%
Heartland Group Holdings Limited Lower Risk Higher Risk 1 2 3 4 5 6 7 Potentially Lower Returns Potentially Higher Returns	HGH	Heartland is a financial services group with operations in Australia and New Zealand. Heartland has a long history with roots stretching back to 1875 and is listed on the New Zealand and Australian stock exchanges under the ticker HGH. Heartland's New Zealand business, Heartland Bank, provides customers with savings and deposit products, reverse mortgages, online home loans, business loans, car loans and rural loans. In Australia, Heartland Bank Australia offers competitive term deposits, is Australia's leading provider of reverse mortgages and provides specialist livestock finance through the StockCo brand. Heartland's point of differentiation is its 'best or only' strategy – where it focuses on providing products which are the best or only of their kind through scalable digital platforms. Heartland is committed to delivering financial solutions through speed and simplicity, particularly via digital platforms which reduce the cost of onboarding and make it easier for customers to open accounts or apply for funds when they need it.	0.15%
Infratil Limited Lower Risk Higher Risk 1 2 3 4 5 6 7 Potentially Lower Returns Potentially Higher Returns	IFT	Infratil Limited is a New Zealand-based global infrastructure investment company. The Company owns and operates infrastructure businesses and investments in New Zealand, Australia, the United States, Asia, United Kingdom, and Europe. Its segments include Gurin Energy Asia, Manawa Energy New Zealand, Mint Renewables Australasia, Wellington International Airport New Zealand, Oscan Group Australia, RHCNZ Medical Imaging New Zealand, One NZ New Zealand, Associates, and All other segments and corporate New Zealand. Gurin Energy, Manawa Energy and Mint Renewables are renewable generation investments; Wellington International Airport is an airport investment; Oscan Group and RHCNZ Medical Imaging are diagnostic imaging investments; and One NZ is a digital infrastructure investment. Associates comprises its investments, including CDC Data Centers, Fortysouth, Galileo, Kao Data, Longroad Energy and RetireAustralia. It invests in renewables, digital infrastructure, healthcare, and airports.	0.15%
Investore Property Limited Lower Risk Higher Risk 1 2 3 4 5 6 7 Potentially Lower Returns Potentially Higher Returns	IPL	Investore Property Limited is a New Zealand-based property investment company. The Company is involved in investing in retail properties throughout New Zealand. The Company's portfolio comprises approximately 45 large format retail properties, from standalone supermarkets, and hardware stores to retail centers, with a high concentration of nationally recognized brands and tenants. The Company's tenants include various brands, such as Countdown, New World, Pak'nSave, Bunnings, Mitre 10, Rebel Sport, Briscoes, Hunting & Fishing, Freedom Furniture, McDonald's, Resene and Animates. Its portfolio of investment properties includes 24 Anzac Road, 326 Great South Road, 35A St Johns Road, 507 Pakuranga Road, 3 Averill Street, Cnr Church & Selwyn Streets, Cnr Te Irirangi Drive & Bishop Dunn Place, 112 Stoddard Road, 226 Great South Road, and others. The Company is managed by Stride Investment Management Limited.	0.15%
KMD Brands Limited Lower Risk Higher Risk 1 2 3 4 5 6 7 Potentially Lower Returns Potentially Higher Returns	KMD	KMD Brands Limited is a global outdoor, lifestyle and sports company. The Company is a designer, marketer, retailer and wholesaler of apparel, footwear and equipment for surfing and the outdoors. The Company offers three brands, such as Kathmandu, Rip Curl and Oboz. Kathmandu brand is specialized in clothing and equipment for travel and adventure. It provides jackets and vests, accessories, tops, bottom and footwear for men, women and kids. Oboz brand is based in North America and designs True to the Trail outdoor footwear. It manufactures handmade footwear. It offers footwear for hiking, backpacking, casual, insoles and insulation. Rip Curl is a global surf brand, which provides a variety of clothing, such as swimwear, wetsuits, equipment, watches, sunglasses, snow gear and footwear. Its subsidiaries include Kathmandu Limited, Oboz Footwear LLC, Barrel Wave Holdings Pty Ltd and others.	0.15%

NZ equity investment options	Ticker	Description	charges (Incl. GST)
Skellerup Holdings Limited Lower Risk 1 2 3 4 5 6 7 Potentially Lower Returns Potentially Higher Returns	SKL	Skellerup Holdings Limited is engaged in the design, manufacture and distribution of precision engineered products. The Company's components and products are used in a range of everyday applications. Its segments include Agri, Industrial and Corporate. The Agri Division manufactures and distributes dairy rubber ware, which includes milking liners, tubing, filters and feeding teats, together with other related agricultural products and dairy vacuum pumps to global agricultural markets. The Industrial Division manufactures engineered products across a range of industrial applications, including potable and wastewater, roofing, plumbing, sport and leisure, electrical, health and hygiene. Its products are used throughout potable water and wastewater applications, flow control systems and construction. Its products are critical components within a range of home applications. Its vacuum systems, seals, injectors, couplings, and gaskets are utilized throughout the transport industry.	0.15%
Sky Network Television Limited Lower Risk 1 2 3 4 5 6 7 Potentially Lower Returns Potentially Higher Returns	SKT	Sky Network Television Limited is a New Zealand-based company, which is a provider of sport and entertainment media services and telecommunications in New Zealand and overseas. The Company operates through five segments: Sky Box subscriptions, Broadband subscriptions, Streaming subscriptions, Commercial revenue, and Advertising. Sky Box includes Sky's subscription services for its Sky Box customers. Broadband includes Sky's Broadband service, which is provided primarily to Sky Box customers. Streaming includes content sold to third parties for retransmission and revenue from streaming services such as Neon and Sky Sport Now. Commercial revenue earned from Sky subscriptions at businesses throughout New Zealand. Advertising relates to revenue received from customers in return for advertising placed on the Company's services. The Company's other Sky Services include Sky Go, Sky Broadband, Sky Sport Now, NEON, Sky Open, Sky Business, and Sky Advertising.	0.15%
SkyCity Entertainment Group Limited Lower Risk Higher Risk 1 2 3 4 5 6 7 Potentially Lower Returns Potentially Higher Returns	SKC	SkyCity Entertainment Group Limited is a tourism, leisure and entertainment company. It operates integrated entertainment complexes in New Zealand (Auckland, Hamilton and Queenstown) and in Adelaide, South Australia, each featuring casino gaming facilities and restaurants and bars, which appeal to both domestic and international visitors alike. It also offers hotel accommodation in Auckland and Adelaide. Its segments include SkyCity Auckland, Other NZ Operations, SkyCity Adelaide, Online and Corporate/Group. The SkyCity Auckland segment consists of its Auckland operations and includes casino operations, hotels and conventions, (including the NZICC) food and beverage, the Sky Tower, investment properties and a number of other related activities. The Other NZ Operations segment consists of its operations at SkyCity Hamilton, SkyCity Queenstown and SkyCity Wharf and includes casino operations, conventions and food and beverage. The Online segment consists of its online gaming operations.	0.15%
Spark New Zealand Limited Lower Risk 1 2 3 4 5 6 7 Potentially Lower Returns Potentially Higher Returns	SPK	Spark New Zealand Limited is a New Zealand-based telecommunications and digital services company. The Company provides a full range of telecommunications, information technology (IT), media and other digital products and services, including mobile services; broadband services; IT products; IT services; voice services; procurement and partner services, and high-tech and data centers. Its segments include Mobile, Procurement and partners, Broadband, IT products, Voice, IT services, High-tech, Data centers, and Other products. Its customers range from individual New Zealanders and households to small businesses, not-for-profits, government, and large enterprise customers. Its subsidiaries include Computer Concepts Limited, which provides IT infrastructure and business cloud services; Digital Island Limited, which offers business telecommunications, and Gen-i Australia Pty Limited, which provides international wholesale and outsourced telecommunications services.	0.15%
Smartpay Holdings Limited Lower Risk Higher Risk 1 2 3 4 5 6 7 Potentially Lower Returns Potentially Higher Returns	SPY	Smartpay Holdings Limited is an independent full-service electronic funds transfer at point of sale (EFTPOS) provider. The Company designs, develops and implements payment solutions for customers in New Zealand and Australia. The Company's principal activity is that of a merchant service provider, facilitating payments and providing technology products, services and software to merchants and retailers in New Zealand and Australia. The EFTPOS terminal service provided to the customer is a bundled service made up of services, such as provision of the hardware, provision of the software and provision of maintenance and repairs. The transactional processing service is a bundled service made up of components, such as provision of transaction processing and provision of support services. In New Zealand, it is a direct connector of EFTPOS terminals to Paymark, the central electronic payment processing platform. Its services over 30,000 merchants with approximately 45,000 secure.	0.15%
Stride Property Ltd Lower Risk Higher Risk 1 2 3 4 5 6 7 Potentially Lower Returns Potentially Higher Returns	SPG	Stride Property Limited is a New Zealand-based company, which invests in commercial property. The Company is a portfolio investment entity (PIE) that invests in New Zealand office and town center property. The Company's subsidiaries include Stride Holdings Limited, Stride Industrial Property Limited (SIPL), and Fabric Property Limited. The Company also owns an interest in other entities managed by Stride Investment Management Limited. It has interest in the Stride Products: Investore Property Limited, which invests in large format retail property across New Zealand; Diversified NZ Property Trust, a trust which is owned by Australian superannuation entities that owns retail shopping centers in New Zealand, and Industre Property Joint Venture which invests solely in industrial properties, primarily in the Auckland region.	0.15%

services for consumer, business and institutional

products and

customers in New Zealand.

NZ ETF investment options	Ticker	Description	Estimated annual fund charges (Incl. GST)
Smart Global Aggregate Bond ETF Higher Risk 1 2 3 4 5 6 7 Potentially Lower Returns Potentially Higher Returns	AGG	Invests in international bonds and is designed to track the return on the Bloomberg Global Aggregate Bond Index hedged to the New Zealand dollar.	0.45%
Smart Asia Pacific ETF Lower Risk Higher Risk 1 2 3 4 5 6 7 Potentially Lower Returns Potentially Higher Returns Potentially Higher Returns	APA	Invests in international shares and is designed to track the return on the FTSE Developed Asia Pacific All Cap Index	0.70%
Smart Australian Dividend ETF Lover Risk Higher Risk 1 2 3 4 5 6 7 Potentially Lower Returns Potentially Higher Returns	ASD	Invests in Australian shares and is designed to track the return on the S&P/ASX Dividend Opportunities Index.	0.69%
Smart Australian Financials	ASF	Invests in Australian shares and is designed to track the return on the S&P/ASX 200 Financials Ex-A-REIT Index.	0.69%
Smart Australian Property ETF	ASP	Invests in Australian property and is designed to track the return on the S&P/ASX 200 A-REIT Equal Weight Index.	0.69%
Smart Australian Resources ETE Lower Risk Higher Risk 1 2 3 4 5 6 7 Potentially Lower Returns Potentially Higher Returns	ASR	Invests in Australian shares and is designed to track the return on the S&P/ASX 200 Resources Index.	0.69%
Smart S&P/ASX 200 ETF Lower Risk Higher Risk 1 2 3 4 5 6 7 Potentially Lower Returns Potentially Higher Returns	AUS	Invests in Australian shares and is designed to track the return on the S&P/ASX 200 Total Return Index.	0.45%
Smart Automation and Robotics ETF Lower Risk 1 2 3 4 5 6 7 Potentially Lower Returns Potentially Higher Returns	ВОТ	Invests in international shares and is designed to track the return on the iSTOXX FactSet Automation & Robotics Index.	0.90%
Salt Funds Management Carbon Fund Lower Risk Higher Risk 1 2 3 4 5 6 7 Potentially Lower Returns Potentially Higher Returns	CO2	The Fund's aim is to provide investors with a total return exposure to the price of carbon credits. The Fund has the ability to buy carbon credits in emissions trading schemes in New Zealand and offshore.	1.11%
Smart NZ Dividend ETF Lower Risk Higher Risk 1 2 3 4 5 6 7 Potentially Lower Returns Potentially Higher Returns Potentially Higher Returns	DIV	The Fund invests in New Zealand shares and is designed to track the return on the S&P/NZX 50 High Dividend Index.	0.69%
Smart Emerging Markets ETF Lower Risk Higher Risk 1 2 3 4 5 6 7 Potentially Lower Returns Potentially Higher Returns Potentially Higher Returns	EMF	Invests in international shares and is designed to track the return on the FTSE Emerging Markets All Cap China A Inclusion Index.	0.74%

NZ ETF investment options	Ticker	Description	Estimated annual fund charges (Incl. GST)
Smart Emerging Markets Equities ESG ETF Lower Risk Higher Risk 1 2 3 4 5 6 7 Potentially Lower Returns	EMG	Invests in emerging markets shares and is designed to track the return on the MSCI EM IMI ESG Screened Index.	0.74%
Smart Global Equities ESG ETE Lower Risk Higher Risk 1 2 3 4 5 6 7 Potentially Lower Returns Potentially Higher Returns Potentially Higher Returns	ESG	Invests in international shares and is designed to track the return on the MSCI World Ex Australia Custom ESG Leaders Net Total Index.	0.69%
Smart Europe ETF Lower Risk Higher Risk 1 2 3 4 5 6 7 Potentially Lower Returns Potentially Higher Returns		The Fund invests in international shares and is designed to track the return on the FTSE Developed Europe All Cap Index.	0.70%
Smart Europe Equities ESG ETE Higher Risk Higher Risk Forestelland 1 2 3 4 5 6 7 Potentially Lower Returns	EUG	Invests in International shares and is designed to track the return on the MSCI Europe ESG Screened Index.	0.70%
Smart NZ Top 50 ETF Lower Risk Higher Risk 1 2 3 4 5 6 7 Potentially Lower Returns Potentially Higher Returns	FNZ	Invests in New Zealand shares and is designed to track the return of the S&P/NZX 50 Portfolio Index, which has a 5% cap on the weight of each company.	0.65%
Cover Risk		The Fund invests in international bonds, with the objective of outperforming the Bloomberg Global Aggregate Bond Index by 1% per annum over rolling 3-year periods, hedged to the New Zealand. The investment manager is PIMCO Australia Pty Ltd.	0.69%
Smart Japan Equities ESG ETE Lower Risk 1 2 3 4 5 6 7 Potentially Lower Returns Potentially Higher Returns	JPN	Invests in Japanese shares and is designed to track the return on the MSCI Japan ESG Screened Index.	0.70%
Smart Healthcare Innovation ETF Lower Risk Higher Risk 1 2 3 4 5 6 7 Potentially Lower Returns Potentially Higher Returns	LIV	Invests in international shares and is designed to track the return on the iSTOXX FactSet Breakthrough Healthcare Index.	0.90%
Smart NZ Mid Cap ETF Lower Risk Higher Risk 1 2 3 4 5 6 7 Potentially Lower Returns Potentially Higher Returns	MDZ	The Fund invests in New Zealand shares and is designed to track the return on the S&P/NZX Mid Cap Index.	0.75%
Smart Australian Mid Cap ETF Lower Risk Higher Risk 1 2 3 4 5 6 7 Potentially Lower Returns Potentially Higher Returns	MZY	Invests in Australian shares and is designed to track the return on the S&P/ASX Mid Cap 50 Index.	0.90%
Smart S&P/NZX NZ Government Bond ETF Lower Risk Higher Risk 1 2 3 4 5 6 7 Potentially Lower Returns Potentially Higher Returns Potentially Higher Returns	NGB	Invests in New Zealand bonds and is designed to rack the return on the S&P/NZX NZ Government Bond Index.	0.35%
Smart NZ Property ETF Lower Risk Higher Risk 1 2 3 4 5 6 7 Potentially Lower Returns Potentially Higher Returns	NPF	The Fund invests in New Zealand property and is designed to track the return on the S&P/NZX Real Estate Select Index.	0.69%

NZ ETF investment options	Ticker	Description	Estimated annual fund charges (Incl. GST)
Smart NZ Bond ETE Lower Risk Higher Risk 1 2 3 4 5 6 7 Potentially Lower Returns Potentially Higher Returns	NZB	The Fund invests in New Zealand bonds, with the objective of outperforming the S&P/NZX A-Grade Corporate Bond Index over rolling 3-year periods.	0.69%
Smart NZ Cash ETF Lower Risk	NZC	The Fund invests in New Zealand cash with the objective of outperforming the S&P/NZX Bank Bills 90-Day Index over rolling 1-year periods.	0.35%
Smart S&P/NZX 50 ETF Lower Risk Higher Risk 1 2 3 4 5 6 7 Potentially Lower Returns Potentially Higher Returns	NZG	The fund invests in New Zealand shares and is designed to track the return of the S&P/NZX 50 Gross with Imputation Index.	0.35%
Smart Australian Top 20 ETF Lower Risk Higher Risk 1 2 3 4 5 6 7 Potentially Lower Returns Potentially Higher Returns Potentially Higher Returns	OZY	Invests in Australian shares and is designed to track the return on the S&P/ASX 20 Index.	0.75%
Smart NZ Top 10 ETF Lower Risk Higher Risk 1 2 3 4 5 6 7 Potentially Lower Returns Potentially Higher Returns Potentially Higher Returns	TNZ	The Fund invests in New Zealand shares and is designed to track the return on the S&P/NZX 10 Index.	0.75%
Smart Total World ETF Lower Risk Higher Risk 1 2 3 4 5 6 7 Potentially Lower Returns Potentially Higher Returns Potentially Higher Returns	TWF	The Fund invests in international shares and is designed to track the return on the FTSE Global All Cap Index.	0.55%
Smart Total World (NZD Hedged) ETF Lower Risk Higher Risk 1 2 3 4 5 6 7 Potentially Lower Returns Potentially Higher Returns	TWH	Invests in international shares and is designed to track the return on the FTSE Global All Cap Index hedged to the New Zealand dollar.	0.61%
Smart US Equities ESG ETF Lower Risk Higher Risk 1 2 3 4 5 6 7 Potentially Lower Returns Potentially Higher Returns Potentially Higher Returns	USA	Invests in US shares and is designed to track the return on the MSCI USA ESG Screened Index.	0.49%
Smart US 500 ETF Lower Risk Higher Risk 1 2 3 4 5 6 7 Potentially Lower Returns Potentially Higher Returns Potentially Higher Returns	USF	The Fund invests in US shares and is designed to track the return on the S&P 500 Index.	0.49%
Smart US Large Growth ETF Lower Risk Higher Risk 1 2 3 4 5 6 7 Potentialiv Lower Returns Potentialiv Higher Returns Potentialiv Higher Returns	USG	The Fund invests in US shares and is designed to track the return on the CRSP US Large Cap Growth Index.	0.66%
Smart US Mid Cap ETF Lower Risk Higher Risk 1 2 3 4 5 6 7 Potentially Lower Returns Potentially Higher Returns Potentially Higher Returns	USM	The Fund invests in US shares and is designed to track the return on the CRSP US Mid Cap Index.	0.66%
Smart US Small Cap ETF Lower Risk Higher Risk 1 2 3 4 5 6 7 Potentially Hoher Returns Potentially Hoher Returns Potentially Hoher Returns	USS	The Fund invests in US shares and is designed to track the return on the CRSP US Small Cap Index.	0.66%
Smart US Large Value ETF Lower Risk Higher Risk 1 2 3 4 5 6 7 Potentially Lower Returns Potentially Higher Returns	USV	The Fund invests in US shares and is designed to track the return on the CRSP US Large Cap Value Index.	0.66%

US equity investment options*	Ticker	Description	annual fund charges (Incl. GST)
Adobe Inc Lower Risk Higher Risk 1 2 3 4 5 6 7 Potentially Lower Returns Potentially Higher Returns	ADBE	Adobe Inc. is a global technology company. The Company's products, services and solutions are used around the world to imagine, create, manage, deliver, measure, optimize and engage with content across surfaces and fuel digital experiences. Its segments include Digital Media, Digital Experience, and Publishing and Advertising. The Digital Media segment is centered around Adobe Creative Cloud and Adobe Document Cloud, which include Adobe Express, Adobe Firefly, Photoshop and other products, offering a variety of tools for creative professionals, communicators and other consumers. The Digital Experience segment provides an integrated platform and set of products, services and solutions through Adobe Experience Cloud. The Publishing and Advertising segment contains legacy products and services. In addition, its Adobe GenStudio solution allows businesses to simplify their content supply chain process with generative artificial intelligence (AI) capabilities and intelligent automation.	0.15%
Advanced Micro Devices Inc Lower Risk Higher Risk 1 2 3 4 5 6 7 Potentially Lower Returns Potentially Higher Returns	AMD	Advanced Micro Devices, Inc. is a global semiconductor company. It is focused on high-performance computing, graphics and visualization technologies. It operates in four segments. The Data Center segment includes artificial intelligence (AI) accelerators, server central processing units (CPUs), graphics processing units (GPUs), accelerated processing units (APUs), data processing units (DPUs), field programmable gate arrays (FPGAs), smart network interface cards (SmartNICs), and Adaptive system-on-chip (SoC) products for data centers. The Client segment primarily includes CPUs, APUs, and chipsets for desktops and notebooks. The Gaming segment primarily includes discrete GPUs, semi-custom SoC products and development services. The Embedded segment includes embedded CPUs, GPUs, APUs, FPGAs, system on modules (SOMs), and Adaptive SoC products. It markets and sells its products under the AMD trademark. Its products include AMD EPYC, AMD Ryzen, AMD Ryzen PRO, Virtex UltraScale+ and others.	0.15%
Airbnb Inc Lower Risk Higher Risk 1 2 3 4 5 6 7 Potentially Lower Returns Potentially Higher Returns	ABNB	Airbnb, Inc. operates a global platform for stays and experiences. The Company's marketplace model connects hosts and guests online or through mobile devices to book spaces and experiences around the world. The Company has built its platform to onboard new hosts, especially those who previously had not considered hosting. It partners with hosts throughout the process of setting up their listing and provides them with a suite of tools to manage their listings, including scheduling, merchandising, integrated payments, community support, host protection, pricing guidance, and feedback from reviews. Its Website and mobile applications provide its guests with a way to explore a variety of homes and experiences and an easy way to book them. Its technology platform powers its two-sided marketplace and enables its global network of hosts and guests. It owns a trademark portfolio with protection in 220 countries in which it operates for its primary brands, AIRBNB, and its Belo logo.	0.15%
Alphabet Inc Lower Risk Higher Risk 1 2 3 4 5 6 7 Potentially Lower Returns Potentially Higher Returns	GOOGL	Alphabet Inc. is a holding company. The Company's segments include Google Services, Google Cloud, and Other Bets. The Google Services segment includes products and services such as ads, Android, Chrome, devices, Google Maps, Google Play, Search, and YouTube. The Google Cloud segment includes infrastructure and platform services, collaboration tools, and other services for enterprise customers. Its Other Bets segment is engaged in the sale of healthcare-related services and Internet services. Its Google Cloud provides enterprise-ready cloud services, including Google Cloud Platform and Google Workspace. Google Cloud Platform provides access to solutions such as artificial intelligence (AI) offerings, including its AI infrastructure, Vertex AI platform, and Gemini for Google Cloud; cybersecurity, and data and analytics. Google Workspace includes cloud-based communication and collaboration tools for enterprises, such as Calendar, Gmail, Docs, Drive, and Meet.	0.15%
Amazon.com Inc Lower Risk Higher Risk 1 2 3 4 5 6 7 Potentially Lower Returns Potentially Higher Returns	AMZN	Amazon.com, Inc. provides a range of products and services to customers. The products offered through its stores include merchandise and content it has purchased for resale and products offered by third-party sellers. The Company's segments include North America, International and Amazon Web Services (AWS). It serves consumers through its online and physical stores and focuses on selection, price, and convenience. Customers access its offerings through its websites, mobile apps, Alexa, devices, streaming, and physically visiting its stores. It also manufactures and sells electronic devices, including Kindle, Fire tablet, Fire TV, Echo, Ring, Blink, and eero, and develops and produces media content. It serves developers and enterprises of all sizes, including start-ups, government agencies, and academic institutions, through AWS, which offers a set of on-demand technology services, including compute, storage, database, analytics, and machine learning, and other services.	0.15%

^{*}You can invest in a US self-select investment option when the relevant investment option is available to be added in your investment plan in the Sharesies app. All US self-select investment options will be available for investment by no later than 31 August 2025. Sharesies may make certain US self-select investment options available to a sample group of members for testing purposes before making these options available to investors generally. Please check the Sharesies app to confirm if the relevant option is available for investment.

US equity investment options*	Ticker	Description	Estimated annual fund charges (Incl. GST)
Apple Inc Lower Risk Higher Risk 1 2 3 4 5 6 7 Potentially Lower Returns Potentially Higher Returns	AAPL	Apple Inc. designs, manufactures and markets smartphones, personal computers, tablets, wearables and accessories, and sells a variety of related services. Its product categories include iPhone, Mac, iPad, and Wearables, Home and Accessories. Its software platforms include iOS, iPadOS, macOS, watchOS, visionOS, and tvOS. Its services include advertising, AppleCare, cloud services, digital content and payment services. The Company operates various platforms, including the App Store, that allow customers to discover and download applications and digital content, such as books, music, video, games and podcasts. It also offers digital content through subscription-based services, including Apple Arcade, Apple Fitness+, Apple Music, Apple News+, and Apple TV+. Its products include iPhone 16 Pro, iPhone 16, iPhone 15, iPhone 14, iPhone SE, MacBook Air, MacBook Pro, iMac, Mac mini, Mac Studio, Mac Pro, iPad Pro, iPad Air, AirPods, AirPods Pro, AirPods Max, Apple TV and Apple Vision Pro.	0.15%
Bank of America Corp Lower Risk Higher Risk 1 2 3 4 5 6 7 Potentially Lower Returns Potentially Higher Returns	BAC	Bank of America Corporation is a bank holding company and a financial holding company. Its segments include Consumer Banking, Global Wealth & Investment Management (GWIM), Global Banking and Global Markets. Consumer Banking segment offers a range of credit, banking and investment products and services to consumers and small businesses. The GWIM includes two businesses: Merrill Wealth Management, which provides tailored solutions to meet clients' needs through a full set of investment management, brokerage, banking and retirement products and Bank of America Private Bank, which provides comprehensive wealth management solutions. Global Banking segment provides a range of lending-related products and services, integrated working capital management and treasury solutions, and underwriting and advisory services. Global Markets segment offers sales and trading services and research services to institutional clients across fixed-income, credit, currency, commodity, and equity businesses.	0.15%
Berkshire Hathaway Inc Lover Risk Higher Risk 1 2 3 4 5 6 7 Potentially Lower Returns Potentially Higher Returns	BRK.B	Berkshire Hathaway Inc. and its subsidiaries are engaged in diverse business activities, including insurance and reinsurance, utilities and energy, freight rail transportation, manufacturing, services and retailing. The Company's segments include Insurance; Railroad (BNSF): Berkshire Hathaway Energy (BHE); Pilot Travel Centers (Pilot); Manufacturing; McLane Company (McLane), and Service and retailing. The Insurance segment includes GEICO, Berkshire Hathaway Primary Group and Berkshire Hathaway Reinsurance Group. The BNSF segment includes operation of railroad systems in North America through Burlington Northern Santa Fe, LLC. The BHE segment offers regulated electric and gas utilities. The Manufacturing segment manufacturers various products, including industrial, consumer and building products. The McLane segment is engaged in wholesale distribution of groceries and non-food items. The Pilot segment is an operator of travel centers in North America and a marketer of wholesale fuel.	0.15%
Broadcom Inc Lower Risk Higher Risk 1 2 3 4 5 6 7 Potentially Lower Returns Potentially Higher Returns	AVGO	Broadcom Inc. is a global technology firm that designs, develops, and supplies a range of semiconductors, enterprise software and security solutions. The Company operates through two segments: semiconductor solutions and infrastructure software. Its semiconductor solutions segment includes all of its product lines and intellectual property (IP) licensing. It provides a variety of radio frequency semiconductor devices, wireless connectivity solutions, custom touch controllers, and inductive charging solutions for mobile applications. Its infrastructure software segment includes its private and hybrid cloud, application development and delivery, software-defined edge, application networking and security, mainframe, distributed and cybersecurity solutions, and its FC SAN business. It provides a portfolio of software solutions that enable customers to plan, develop, automate, manage and secure applications across mainframe, distributed, mobile and cloud platforms.	0.15%
Chevron Corp Lower Risk Higher Risk 1 2 3 4 5 6 7 Potentially Lower Returns Potentially Higher Returns	CVX	Chevron Corporation is an integrated energy company. The Company produces crude oil and natural gas; manufactures transportation fuels, lubricants, petrochemicals and additives; and develops technologies that enhance our business and the industry. The Company's upstream operations consist primarily of exploring for, developing, producing and transporting crude oil and natural gas; liquefaction, transportation and regasification associated with liquefied natural gas (LNG); transporting crude oil by major international oil export pipelines; processing, transporting, storage and marketing of natural gas; carbon capture and storage; and a gas-to-liquids plant. The Company's downstream operations consist primarily of refining of crude oil into petroleum products; marketing of crude oil, refined products, and lubricants; manufacturing and marketing of renewable fuels; transporting of crude oil and refined products by pipeline, marine vessel, motor equipment and rail car; and others.	0.15%

^{*}You can invest in a US self-select investment option when the relevant investment option is available to be added in your investment plan in the Sharesies app. All US self-select investment options will be available for investment by no later than 31 August 2025. Sharesies may make certain US self-select investment options available to a sample group of members for testing purposes before making these options available to investors generally. Please check the Sharesies app to confirm if the relevant option is available for investment.

US equity investment options*	Ticker	Description	Estimated annual fund charges (Incl. GST)
Cisco Systems Inc Lower Risk 1 2 3 4 5 6 7 Potentially Lower Returns Potentially Higher Returns	CSCO	Cisco Systems, Inc. designs and sells a range of technologies that power the Internet. The Company is integrating its product portfolios across networking, security, collaboration, applications and cloud. The Company's segments include the Americas; Europe, Middle East, and Africa (EMEA), and Asia Pacific, Japan, and China (APJC). Its Networking product category represents its core networking technologies of switching, routing, wireless, fifth generation (5G), silicon, optics solutions and compute products. Its Security product category consists of its cloud and application security, industrial security, network security, and user and device security offerings. Its Collaboration product category consists of its meetings, collaboration devices, calling, contact center and platform as a service (CPaaS) offering. Its Observability product category consists of its full stack observability offerings.	0.15%
Coca-Cola Co Lower Risk Higher Risk 1 2 3 4 5 6 7 Potentially Lower Returns Potentially Higher Returns	ко	The Coca-Cola Company is a beverage company. The Company's segments include Europe, Middle East and Africa; Latin America; North America; Asia Pacific; Global Ventures; and Bottling Investments. It sells multiple brands across several beverage categories worldwide. Its portfolio of sparkling soft drink brands includes Coca-Cola, Sprite and Fanta. Its water, sports, coffee and tea brands include Dasani, smartwater, vitaminwater, Topo Chico, BODYAR-MOR, Powerade, Costa, Georgia, Fuze Tea, Gold Peak and Ayataka. Its juice, value-added dairy and plant-based beverage brands include Minute Maid, Simply, innocent, Del Valle, fairlife and AdeS. It operates in two lines of business: concentrate operations and finished product operations. Its concentrate operations sell beverage concentrates, syrups, including fountain syrups, and certain finished beverages to authorized bottling operations. Its finished product operations sell sparkling soft drinks and a variety of other finished beverages.	0.15%
Costco Wholesale Corp Lower Risk Higher Risk 1 2 3 4 5 6 7 Potentially Lower Returns Potentially Higher Returns	COST	Costco Wholesale Corporation (Costco) operates membership warehouses and e-commerce sites that offer a selection of nationally branded and private-label products in a wide range of categories. The Company buys the majority of its merchandise directly from suppliers and route it to cross-docking consolidation points (depots) or directly to its warehouses. It operates 891 warehouses, including 614 in the United States and Puerto Rico, 108 in Canada, 40 in Mexico, 35 in Japan, 29 in the United Kingdom, 19 in Korea, 15 in Australia, 14 in Taiwan, seven in China, five in Spain, two in France, and one each in Iceland, New Zealand and Sweden. It also operates e-commerce sites in the United States, Canada, the United Kingdom, Mexico, Korea, Taiwan, Japan and Australia. The Company provides wide selection of merchandise, plus the convenience of specialty departments and exclusive member services.	0.15%
Walt Disney Co Lower Risk Higher Risk 1 2 3 4 5 6 7 Potentially Llower Returns Potentially Higher Returns	DIS	The Walt Disney Company is a diversified worldwide entertainment company. The Company's segments include Entertainment, Sports and Experiences. The Entertainment segment generally encompasses its non-sports focused global film and episodic content production and distribution activities. The lines of business within the Entertainment segment along with their business activities include Linear Networks, Direct-to-Consumer, and Content Sales/Licensing. The Sports segment encompasses its sports-focused global television and direct-to-consumer (DTC) video streaming content production and distribution activities. The lines of business within the Sports segment include ESPN and Star. The Experiences segment includes Parks and Experiences and Consumer Products. Parks and Experiences consists of Walt Disney World Resort in Florida, Disneyland Resort in California, Disney Cruise Line, and others. Consumer Products includes licensing of its trade names, characters, visual, literary and other IP.	O.15%
Eli Lilly & Co Lower Risk Higher Risk 1 2 3 4 5 6 7 Potentially Lower Returns Potentially Higher Returns	LLY	Eli Lilly and Company is a medicine company, which discovers, develops, manufactures and markets products in the human pharmaceutical products segment. Its cardiometabolic health products include Basaglar; Humalog, Humalog Mix 75/25, Humalog U-100, Humalog U-200, Humalog Mix 50/50, insulin lispro, and others; Humulin, Humulin 70/30, and others; Jardiance; Mounjaro; Trulicity, and Zepbound. Its oncology products include Cyramza, Erbitux, Tyvyt, and Verzenio. Its immunology products include Ebglyss, Olumiant, Omvoh, and Taltz. Its neuroscience products include Emgality and Kisunla. The Company, through its subsidiary, POINT Biopharma Global Inc., is engaged in radiopharmaceutical discovery, development, and manufacturing efforts, as well as clinical and pre-clinical radioligand therapies in development for the treatment of cancer. It is also developing an oral small molecule inhibitor of a4b7 integrin for inflammatory bowel disease (IBD). It also owns a lead therapeutic molecule, FXR314.	0.15%

^{*}You can invest in a US self-select investment option when the relevant investment option is available to be added in your investment plan in the Sharesies app. All US self-select investment options will be available for investment by no later than 31 August 2025. Sharesies may make certain US self-select investment options available to a sample group of members for testing purposes before making these options available to investors generally. Please check the Sharesies app to confirm if the relevant option is available for investment.

US equity investment options*	Ticker	Description	annual fund charges (Incl. GST)
Exxon Mobil Corp Lower Risk Higher Risk 1 2 3 4 5 6 7 Potentially Lower Returns Potentially Higher Returns	XOM	Exxon Mobil Corporation is an energy provider and chemical manufacturer. The Company's principal business involves exploration for, and production of, crude oil and natural gas; the manufacture, trade, transport and sale of crude oil, natural gas, petroleum products, petrochemicals and a wide variety of specialty products; and pursuit of lower-emission and other new business opportunities, including carbon capture and storage, hydrogen, lower-emission fuels, Proxxima systems, carbon materials, and lithium. Its Upstream segment explores for and produces crude oil and natural gas. The Energy Products, Chemical Products, and Specialty Products segments manufacture and sell petroleum products and petrochemicals. Energy Products segment includes fuels, aromatics, and catalysts and licensing. Chemical Products segment consists of olefins, polyolefins, and intermediates. Specialty Products segment includes finished lubricants, basestocks and waxes, synthetics, and elastomers and resins.	0.15%
Home Depot Inc Lower Risk Higher Risk 1 2 3 4 5 6 7 Potentially Lower Returns Potentially Higher Returns	HD	The Home Depot, Inc. is a home improvement retailer. The Company offers a wide assortment of building materials, home improvement products, lawn and garden products, decor products, and facilities maintenance, repair, and operations products, in stores and online. It also provides various services, including home improvement installation services, and tool and equipment rental. The Company operates 2,347 stores located throughout the United States, including the Commonwealth of Puerto Rico and the territories of the United States Virgin Islands and Guam, Canada, and Mexico. Its stores average approximately 104,000 square feet of enclosed space, with approximately 24,000 additional square feet of outside garden area. The Company serves two primary customer groups, including both do-it-yourself (DIY) and Do-It-For-Me (DIFM) customers and Professional Customers (Pros). It also maintains a network of distribution and fulfillment centers, as well as e-commerce websites.	0.15%
Intel Corp Lower Risk Higher Risk 1 2 3 4 5 6 7 Potentially Lower Returns Potentially Higher Returns	INTC	Intel Corporation is a global designer and manufacturer of semiconductor products. The Company operates through three segments: Intel Products, Intel Foundry, and All Other. Its Intel Products segment includes Client Computing Group (CCG), Data Center and Al (DCAl), Network and Edge (NEX). The CCG is bringing together the operating system, system architecture, hardware, and software application integration to enable PC experiences. DCAl delivers workload-optimized solutions to cloud service providers and enterprises, along with silicon devices for communications service providers, network and edge, and HPC customers. NEX helps networks and edge compute systems from fixed-function hardware to general-purpose compute, acceleration, and networking devices running cloud native software on programmable hardware. The Intel Foundry segment comprises technology development, manufacturing and foundry services. All Other segments include Altera, Mobileye, Other.	0.15%
Johnson & Johnson Lower Risk Higher Risk 1 2 3 4 5 6 7 Potentially Lower Returns Potentially Higher Returns	ΓΝΓ	Johnson & Johnson and its subsidiaries are engaged in the research and development, manufacture, and sale of a range of products in the healthcare field. The Company's primary focus is products related to human health and well-being. The Company operates through two segments: Innovative Medicine and MedTech. The Innovative Medicine segment is focused on various therapeutic areas, including immunology, infectious diseases, neuroscience, oncology, pulmonary hypertension, and cardiovascular and metabolism. Medicines in this segment are distributed directly to retailers, wholesalers, distributors, hospitals, and healthcare professionals for prescription use. The MedTech segment includes a broad portfolio of products used in the orthopedic, surgery, cardiovascular, and vision fields. These products are distributed to wholesalers, hospitals and retailers, and used principally in the professional fields by physicians, nurses, hospitals, eyecare professionals, and clinics.	0.15%
JPMorgan Chase & Co Lower Risk Higher Risk 1 2 3 4 5 6 7 Potentially Lower Returns Potentially Higher Returns	JPM	JPMorgan Chase & Co. is a financial holding company. The Company is engaged in investment banking, financial services for consumers and small businesses, commercial banking, financial transaction processing and asset management. The Company operates through three segments: Consumer & Community Banking (CCB), Commercial & Investment Bank (CIB), and Asset & Wealth Management (AWM). Its CCB segment offers products and services to consumers and small businesses through bank branches, ATMs, digital and telephone banking. Its CIB segment consists of banking and payments and markets and securities services, and offers a suite of investment banking, lending, payments, market-making, financing, custody and securities products and services to a global base of corporate and institutional clients. AWM segment offers investment and wealth management solutions. It offers multi-asset investment management solutions, retirement products and services, brokerage, custody, estate planning, and others.	0.15%

^{*}You can invest in a US self-select investment option when the relevant investment option is available to be added in your investment plan in the Sharesies app. All US self-select investment options will be available for investment by no later than 31 August 2025. Sharesies may make certain US self-select investment options available to a sample group of members for testing purposes before making these options available to investors generally. Please check the Sharesies app to confirm if the relevant option is available for investment.

US equity investment options*	Ticker	Description	Estimated annual fund charges (Incl. GST)
Mastercard Inc Lower Risk Higher Risk 1 2 3 4 5 6 7 Potentially Lower Returns Potentially Higher Returns	МА	Mastercard Incorporated is a technology company in the global payments industry. The Company connects consumers, financial institutions, merchants, governments, digital partners, businesses and other organizations worldwide by enabling electronic payments and making those payment transactions secure, simple, smart and accessible. It provides a range of payment solutions and services using its brands, including Mastercard, Maestro and Cirrus. It operates a payments network that provides choice and flexibility for consumers, merchants and its customers. Through its proprietary global payments network, it switches (authorizes, clears and settles) payment transactions. Its additional payments capabilities include automated clearing house (ACH) transactions (both batch and real-time account-based payments). It offers security solutions, consumer acquisition and engagement, business and market insights, gateway, processing and open banking, among other services and solutions.	0.15%
McDonald's Corp Lower Risk 1 2 3 4 5 6 7 Potentially Lower Returns Potentially Higher Returns	MCD	McDonald's Corporation is a global foodservice retailer. Its segment includes U.S., International Operated Markets, and International Developmental Licensed Markets & Corporate. The U.S. segment is its largest market and is 95% franchised. The International Operated Markets segment is comprised of markets, or countries in which it operates and franchises restaurants, including Australia, Canada, France, Germany, Italy, Poland, Spain, and the United Kingdom. This segment is 89% franchised. The International Developmental Licensed Markets & Corporate segment is comprised of developmental licensee and affiliate markets, including equity method investments in China and Japan. This segment is 99% franchised. Its menu features hamburgers and cheeseburgers, the Big Mac, the Quarter Pounder with Cheese, the Filet-O-Fish, and several chicken sandwiches, such as the McChicken and McCrispy as well as Chicken McNuggets, Fries, shakes, sundaes, cookies, soft drinks, coffee, and other beverages.	0.15%
Merck & Co Inc Lower Risk 1 2 3 4 5 6 7 Potentially Lower Returns Potentially Higher Returns	MRK	Merck & Co., Inc. is a global health care company that delivers health solutions through its prescription medicines, including biologic therapies, vaccines and animal health products. The Company's segments include Pharmaceutical and Animal Health. Pharmaceutical segment includes human health pharmaceutical and vaccine products. The Company sells its human health pharmaceutical products primarily to drug wholesalers and retailers, hospitals, government agencies and managed health care providers. It sells its human health vaccines primarily to physicians, wholesalers, distributors and government entities. Animal Health segment discovers, develops, manufactures and markets a range of veterinary pharmaceutical and vaccine products, as well as health management solutions and services, for the prevention, treatment and control of disease in all major livestock and companion animal species. It sells its products to veterinarians, distributors, animal producers, farmers and pet owners.	0.15%
Meta Platforms Inc Lower Risk 1 2 3 4 5 6 7 Potentially Lower Returns Potentially Higher Returns	МЕТА	Meta Platforms, Inc. builds technology that helps people connect and share, find communities, and grow businesses. The Company's products enable people to connect and share with friends and family through mobile devices, personal computers, virtual reality (VR) and mixed reality (MR) headsets, and wearables. It operates through two segments: Family of Apps (FoA) and Reality Labs (RL). The FoA segment includes Facebook, Instagram, Messenger, Threads and WhatsApp. The RL includes augmented, mixed and virtual reality related consumer hardware, software, and content. Instagram is a place where people and creators can connect and express themselves through photos, video, and private messaging, and discover and shop from their favorite businesses. Threads is an application for text-based updates and public conversations. Its RL product offerings in VR include Meta Quest devices, and software and content available through the Meta Horizon Store, which enable a range of social experiences.	0.15%
Microsoft Corp Lower Risk 1 2 3 4 5 6 7 Potentially Lower Returns Potentially Higher Returns	MSFT	Microsoft Corporation is a technology company. The Company develops and supports software, services, devices, and solutions. The Company's segments include Productivity and Business Processes, Intelligent Cloud, and More Personal Computing. The Productivity and Business Processes segment consists of products and services in its portfolio of productivity, communication, and information services. This segment primarily comprises: Office Commercial, Office Consumer, LinkedIn, and Dynamics business solutions. The Intelligent Cloud segment consists of server products and cloud services, including Azure and other cloud services, SQL Server, Windows Server, Visual Studio, System Center, and related Client Access Licenses (CALs), and Nuance and GitHub; and Enterprise Services, including enterprise support services, industry solutions and Nuance professional services. The More Personal Computing segment primarily comprises Windows, Devices, Gaming, and search and news advertising.	0.15%

^{*}You can invest in a US self-select investment option when the relevant investment option is available to be added in your investment plan in the Sharesies app. All US self-select investment options will be available for investment by no later than 31 August 2025. Sharesies may make certain US self-select investment options available to a sample group of members for testing purposes before making these options available to investors generally. Please check the Sharesies app to confirm if the relevant option is available for investment.

US equity investment options*	Ticker	Description	Estimated annual fund charges (Incl. GST)
Netflix Inc	NFLX	Netflix, Inc. is a provider of entertainment services. The Company acquires, licenses and produces content, including original programming. It provides paid memberships in over 190 countries offering television (TV) series, films and games across a variety of genres and languages. It allows members to play, pause and resume watching as much as they want, anytime, anywhere, and can change their plans at any time. The Company offers members the ability to receive streaming content through a host of Internet-connected devices, including TVs, digital video players, TV set-top boxes and mobile devices. It is engaged in scaling its streaming service, such as introducing games and advertising on its service, as well as offering live programming. It is developing technology and utilizing third-party cloud computing, technology and other services. The Company is also engaged in scaling its own studio operations to produce original content.	0.15%
Nike Inc Lower Risk Higher Risk 1 2 3 4 5 6 7 Potentially Lower Returns Potentially Higher Returns	NKE	NIKE, Inc. is engaged in the designing, marketing and distributing of athletic footwear, apparel, equipment and accessories and services for sports and fitness activities. The Company's operating segments include North America; Europe, Middle East & Africa (EMEA); Greater China; and Asia Pacific & Latin America (APLA). It sells a line of equipment and accessories under the NIKE Brand name, including bags, socks, sport balls, eyewear, timepieces, digital devices, bats, gloves, protective equipment and other equipment designed for sports activities. It also designs products specifically for the Jordan Brand and Converse. The Jordan Brand designs, distributes and licenses athletic and casual footwear, apparel and accessories predominantly focused on basketball performance and culture using the Jumpman trademark. The Company also designs, distributes and licenses casual sneakers, apparel and accessories under the Chuck Taylor, All Star, One Star, Star Chevron and Jack Purcell trademarks.	0.15%
NVIDIA Corp Lower Risk Higher Risk 1 2 3 4 5 6 7 Potentially Lower Returns Potentially Higher Returns	NVDA	NVIDIA Corporation is a full-stack computing infrastructure company. The Company is engaged in accelerated computing to help solve the challenging computational problems. The Company's segments include Compute & Networking and Graphics. The Compute & Networking segment includes its Data Center accelerated computing platforms and artificial intelligence (AI) solutions and software; networking; automotive platforms and autonomous and electric vehicle solutions; Jetson for robotics and other embedded platforms, and DGX Cloud computing services. The Graphics segment includes GeForce GPUs for gaming and PCs, the GeForce NOW game streaming service and related infrastructure, and solutions for gaming platforms; Quadro/NVIDIA RTX GPUs for enterprise workstation graphics; virtual GPU software for cloud-based visual and virtual computing; automotive platforms for infotainment systems, and Omniverse Enterprise software for building and operating three-dimensional Internet applications.	0.15%
Oracle Corp Lower Risk Higher Risk 1 2 3 4 5 6 7 Potentially Lower Returns Patentially Higher Returns	ORCL	Oracle Corporation offers integrated suites of applications plus secure, autonomous infrastructure in the Oracle Cloud. The Company's segments include cloud and license, hardware, and services. The cloud and license segment markets, sells and delivers a broad spectrum of enterprise applications and infrastructure technologies through its cloud and license offerings. The hardware segment provides a broad selection of enterprise hardware products and hardware-related software products including Oracle Engineered Systems, servers, storage, operating systems, virtualization, management and other hardware-related software and related hardware support. The services segment helps customers and partners maximize the performance of their investments in Oracle applications and infrastructure technologies. Its products and services are delivered worldwide through a variety of flexible and interoperable IT deployment models. These models include on-premise, cloud-based and hybrid deployments.	0.15%
Palantir Technologies Inc Lower Risk Higher Risk 1 2 3 4 5 6 7 Potentially Lower Returns Potentially Higher Returns	PLTR	Palantir Technologies Inc. is engaged in building software to assist in counterterrorism investigations and operations. It has built four principal software platforms, including Palantir Gotham (Gotham), Palantir Foundry (Foundry), Palantir Apollo (Apollo), and Palantir Artificial Intelligence Platform (AIP). Apollo is a cloud-agnostic, single control layer that coordinates ongoing delivery of new features, security updates, and platform configurations, helping to ensure the continuous operation of critical systems. Gotham enables users to identify patterns hidden deep within datasets, ranging from signals intelligence sources to reports from confidential informants. Foundry transforms the ways organizations operate by creating a central operating system for their data. AIP enables responsible artificial intelligence (AI)-advantage across the enterprise by using primary, core components built to effectively activate large language models (LLMs) and other AI within any organization.	O.15%

^{*}You can invest in a US self-select investment option when the relevant investment option is available to be added in your investment plan in the Sharesies app. All US self-select investment options will be available for investment by no later than 31 August 2025. Sharesies may make certain US self-select investment options available to a sample group of members for testing purposes before making these options available to investors generally. Please check the Sharesies app to confirm if the relevant option is available for investment.

US equity investment options*	Ticker	Description	annual fund charges (Incl. GST)
PayPal Holdings Inc Lower Risk Higher Risk 1 2 3 4 5 6 7 Potentially Lower Returns Potentially Higher Returns	PYPL	PayPal Holdings, Inc. offers a technology platform. The Company's products are designed to enable digital payments and simplify commerce experiences for consumers and merchants to make selling, shopping, and sending and receiving money simple, personalized, and secure, online or offline, including mobile. It provides consumers with a digital wallet that enables them to send payments to merchants securely using a variety of funding sources, which include a bank account, a PayPal or Venmo account balance, its consumer credit products, a credit card, a debit card, certain cryptocurrencies, or other stored value products. It operates a global, two-sided network at scale that connects consumers and merchants with 434 million active accounts across approximately 200 markets. Its brands include PayPal, Braintree, Venmo, Xoom, Hyperwallet, PayPal Zettle, PayPal Honey, and Paidy. It offers financing products through the PayPal Working Capital (PPWC) and PayPal Business Loan (PPBL).	0.15%
PepsiCo Inc Lower Risk Higher Risk 1 2 3 4 5 6 7 Potentially Lower Returns Potentially Higher Returns	PEP	PepsiCo, Inc. is a global beverage and convenient food company. It has a portfolio of brands, including Lay's, Doritos, Cheetos, Gatorade, Pepsi-Cola, Mountain Dew, Quaker and SodaStream. Its segments include Frito-Lay North America (FLNA); Quaker Foods North America (QFNA); PepsiCo Beverages North America (PBNA); Latin America (LatAm); Europe; Africa, Middle East and South Asia (AMESA), and Asia Pacific, Australia and New Zealand and China Region (APAC). FLNA makes, markets, distributes and sells branded convenient foods, which include branded dips, Cheetos cheese-flavored snacks, Doritos tortilla chips, Fritos corn chips, Lay's potato chips, and others. QFNA's products include Cap'n Crunch cereal, Life cereal, Pearl Milling Company syrups and mixes, Quaker Chewy granola bars, Quaker grits, Quaker oatmeal, and others. PBNA makes, markets and sells beverage concentrates and fountain syrups under various beverage brands, including Aquafina, Bubly, Diet Pepsi, Gatorade, and others.	0.15%
Pfizer Inc Lower Risk Higher Risk 1 2 3 4 5 6 7 Potentially Lower Returns Potentially Higher Returns	PFE	Pfizer Inc. is a research-based, global biopharmaceutical company. The Company is engaged in the discovery, development, manufacture, marketing, sale and distribution of biopharmaceutical products worldwide. Its Biopharma segment includes the Pfizer U.S. Commercial Division, and the Pfizer International Commercial Division. Its product categories include oncology, primary care and specialty care. Its oncology products include Ibrance, Xtandi, Padcev, Adcetris, Inlyta, Lorbrena, Bosulif, Tukysa, Braftovi, Mektovi, Orgovyx, Elrexfio, Tivdak and Talzenna. Its primary care products include Eliquis, Nurtec ODT/Vydura, Zavzpret, the Prevnar family, Comirnaty, Abrysvo, FSME/IMMUN-TicoVac, Nimenrix, Trumenba, and Paxlovid. Its specialty care products include Xeljanz, Enbrel (outside the United States and Canada), Inflectra, Abrilada, Cibinqo, Litfulo, Eucrisa, Velsipity, the Vyndaqel family, Genotropin, BeneFIX, Xyntha, Somavert, Ngenla, Hympavzi, Sulperazon, Zavicefta, Octagam and others.	0.15%
Procter & Gamble Co Lower Risk 1 2 3 4 5 6 7 Potentially Lower Returns Potentially Haher Returns	PG	The Procter & Gamble Company is focused on providing branded consumer packaged goods to consumers across the world. The Company's segments include Beauty, Grooming, Health Care, Fabric & Home Care and Baby, Feminine & Family Care. The Company's products are sold in approximately 180 countries and territories primarily through mass merchandisers, e-commerce, including social commerce channels, grocery stores, membership club stores, drug stores, department stores, distributors, wholesalers, specialty beauty stores, including airport duty-free stores), high-frequency stores, pharmacies, electronics stores and professional channels. It also sells direct to individual consumers. It has operations in approximately 70 countries. It offers products under brands, such as Head & Shoulders, Herbal Essences, Pantene, Rejoice, Olay, Old Spice, Safeguard, Secret, SK-II, Braun, Gillette, Venus, Crest, Oral-B, Ariel, Downy, Gain, Tide, Always, Always Discreet, Tampax, Bounty and others.	O.15%
Rocket Lab USA Inc Lower Risk 1 2 3 4 5 6 7 Potentially Lower Returns Potentially Higher Returns	RKLB	Rocket Lab USA, Inc. is an end-to-end space company. The Company designs and manufactures small and medium-class rockets, spacecraft and space-craft components, and related software and services to support the space economy. The Company delivers reliable launch services, satellite manufacture, spacecraft design services, spacecraft components, spacecraft manufacturing, and other spacecraft and on-orbit management solutions that make it easier to access space. Its Launch Services segment provides launch and launch-related services to customers on a dedicated mission or ride-share basis. Its Space Systems segment comprises the design and manufacture of spacecraft components and spacecraft program management services, space data applications, and mission operations. Its space systems solutions are the building blocks for spacecraft, which include composite structures, reaction wheels, star trackers, solar solutions, radios, separation systems, and command and control spacecraft software.	O.15%

^{*}You can invest in a US self-select investment option when the relevant investment option is available to be added in your investment plan in the Sharesies app. All US self-select investment options will be available for investment by no later than 31 August 2025. Sharesies may make certain US self-select investment options available to a sample group of members for testing purposes before making these options available to investors generally. Please check the Sharesies app to confirm if the relevant option is available for investment.

US equity investment options*	Ticker	Description	Estimated annual fund charges (Incl. GST)
Salesforce Inc Lower Risk Higher Risk 1 2 3 4 5 6 7 Potentially Lower Returns Potentially Higher Returns	CRM	Salesforce, Inc. is a provider of customer relationship management (CRM) technology. The Company helps organizations of any size reimagine their business for the world of artificial intelligence (AI). With Agentforce, its platform, organizations can bring humans together with agents to drive customer success powered by AI, data, and action. With the Salesforce platform, the Company delivers a single source of truth, connecting customer data with integrated AI across systems, apps and devices to help companies sell, service, market and conduct commerce from anywhere. Agentforce is a new layer of the Salesforce platform that enables companies to build and deploy AI agents that can respond to inputs, make decisions and take action autonomously across business functions. Agentforce includes a suite of customizable agents for use across sales, service, marketing and commerce. AgentExchange is the marketplace and community for Agentforce. AgentExchange includes more than 200 partners.	0.15%
Shopify Inc (US) Lower Risk Higher Risk 1 2 3 4 5 6 7 Potentially Lower Returns Potentially Higher Returns	SHOP	Shopify Inc. (Shopify) is a Canada-based global commerce company. The Company provides essential Internet infrastructure for commerce, offering tools to start, grow, market and manage a retail business of any size. It provides platforms and services that are engineered and delivers a shopping experience for consumers online, in store and everywhere in between. Its software enables merchants to run their business across all of their sales channels, including Web and mobile storefronts, physical retail locations, social media storefronts, and marketplaces. The Company's Shopify platform provides merchants with a single view of their business across all of their sales channels and enables them to manage products and inventory, process orders and payments, fulfill ship orders, build customer relationships, source products, leverage analytics and reporting, and access financing, all from one integrated back office. The Shopify's platform operates across 175 countries.	0.15%
Tesla Inc Lover Risk Higher Risk 1 2 3 4 5 6 7 Potentially Lower Returns Potentially Higher Returns	TSLA	Tesla, Inc. designs, develops, manufactures, sells and leases high-performance fully electric vehicles and energy generation and storage systems, and offers services related to its products. Its segments include automotive, and energy generation and storage. The automotive segment includes the design, development, manufacturing, sales and leasing of high-performance fully electric vehicles, and sales of automotive regulatory credits. It also includes sales of used vehicles, non-warranty maintenance services and collisions, part sales, paid supercharging, insurance services revenue and retail merchandise sales. The energy generation and storage segment include the design, manufacture, installation, sales and leasing of solar energy generation and energy storage products and related services and sales of solar energy systems incentives. Its consumer vehicles include the Model 3, Y, S, X and Cybertruck. Its lithium-ion battery energy storage products include Powerwall and Megapack.	0.15%
Uber Technologies Inc Lower Risk Higher Risk 1 2 3 4 5 6 7 Potentially Lower Returns Potentially Higher Returns	UBER	Uber Technologies, Inc. operates a technology platform that uses network and technology to power movement from point A to point B. It develops and operates technology applications supporting a variety of offerings on its platform (platform(s)). Its segments include Mobility, Delivery and Freight. Mobility products connect consumers with drivers who provide rides in a variety of vehicles, such as cars, auto rickshaws, motorbikes, minibuses, or taxis. Delivery offerings allow consumers to search for and discover local restaurants, order a meal, and either pick-up at the restaurant or have the meal delivered. In certain markets, the Delivery segment provides offerings for grocery, alcohol, and convenience store delivery as well as select other goods. The Freight segment connects carriers with shippers on its platform, and gives carriers upfront, pricing and the ability to book a shipment. The Freight segment also includes transportation management and other logistics service offerings.	0.15%
Visa Inc Lower Risk Higher Risk 1 2 3 4 5 6 7 Potentially Lower Returns Potentially Higher Returns	V	Visa Inc. is a global payments technology company. It facilitates global commerce and money movement across more than 200 countries and territories among a global set of consumers, merchants, financial institutions and government entities through technologies. It operates through the Payment Services segment. It provides transaction processing services (primarily authorization, clearing and settlement) to its financial institution and merchant clients through VisaNet, its proprietary advanced transaction processing network. It offers a range of Visa-branded payment products that its clients, including nearly 14,500 financial institutions, use to develop and offer payment solutions or services, including credit, debit, prepaid and cash access programs for individual, business and government account holders. It also provides value-added services to its clients, including issuing solutions, acceptance solutions, risk and identity solutions, open banking solutions and advisory services.	0.15%

^{*}You can invest in a US self-select investment option when the relevant investment option is available to be added in your investment plan in the Sharesies app. All US self-select investment options will be available for investment by no later than 31 August 2025. Sharesies may make certain US self-select investment options available to a sample group of members for testing purposes before making these options available to investors generally. Please check the Sharesies app to confirm if the relevant option is available for investment.

US equity investment options*	Ticker	Description	Estimated annual fund charges (Incl. GST)
Walmart Inc Lower Risk Higher Risk 1 2 3 4 5 6 7 Potentially Lower Returns Potentially Higher Returns	WMT	Walmart Inc. is a technology-powered omnichannel retailer. The Company is engaged in the operation of retail and wholesale stores and clubs, as well as eCommerce Websites and mobile applications, located throughout the United States (U.S.), Africa, Canada, Central America, Chile, China, India and Mexico. It operates in three reportable segments: Walmart U.S., Walmart International and Sam's Club U.S. The Walmart U.S. segment includes the Company's mass merchandising concept in the U.S., as well as eCommerce, which includes omni-channel initiatives and certain other business offerings such as advertising services. The Walmart International segment consists of the Company's operations outside of the U.S. through its subsidiaries, as well as eCommerce and omni-channel initiatives. The Sam's Club U.S. segment includes the warehouse membership clubs in the U.S., as well as samsclub.com and omni-channel initiatives.	0.15%

US ETF investment options*	Ticker	Description	Estimated annual fund charges (Incl. GST)
Vanguard Total Stock Market Index Fund ETF Lower Risk Higher Risk 1 2 3 4 5 6 7 Potentially Lower Returns Potentially Higher Returns	VTI	The Fund seeks to track the performance of a benchmark index that measures the investment return of the overall stock market. The Fund employs an indexing investment approach to track the performance of the CRSP US Total Market Index. The Fund invests by holding a collection of securities that approximates the Index.	0.18%
Vanguard S&P 500 Growth Index Fund ETF Lower Risk 1 2 3 4 5 6 7 Potentially Lower Returns Potentially Higher Returns	VOOG	The Fund seeks to track the performance of benchmark index that measures the investment return of large-capitalization growth stocks in the United States. The Fund employs a "passive management" or indexing investment approach designed to track the performance of the S&P 500 Growth Index, that represent growth companies.	0.25%
Vanguard S&P 500 Value Index Fund ETF Lover Risk Higher Risk 1 2 3 4 5 6 7 Potentially Lover Returns Protentially Higher Returns	VOOV	The Fund seeks to track the performance of a benchmark index that measures the investment return of large-capitalization value stocks in the United States. It employs a passive management or indexing investment approach designed to track the performance of the S&P 500 Value Index, which represents the value companies.	0.25%
Lower Risk	QQQ	The Fund seeks to provide investment results that generally correspond to the price and yield performance of the Nasdaq-100 Index. The Index measures the average performance of a broadly diversified group of equity securities issued by 100 of the largest non-financial companies listed on The NASDAQ Stock Market, Inc.	0.35%
Vanguard Growth Index Fund ETF Higher Risk 1 2 3 4 5 6 7 Potentially Lower Returns Potentially Higher Returns Potentially Higher Returns	VUG	The Fund seeks to track the performance of a benchmark index that measures the investment return of large-capitalization growth stocks. The Fund employs indexing investment approach designed to track the performance of the CRSP US Large Cap Growth Index, a diversified index made up of growth stocks of large US companies.	0.19%
ARK Innovation ETF Lower Risk Higher Risk 1 2 3 4 5 6 7 Potentially Lower Returns Potentially Higher Returns Potentially Higher Returns	ARKK	The Fund seeks long-term growth of capital. The Fund is an actively-managed exchange-traded fund that will invest under normal circumstances primarily (at least 65% of its assets) in domestic and foreign equity securities of companies that are relevant to the Funds investment theme of disruptive innovation.	0.90%
Vanguard Information Technology Index Fund ETF Lower Risk Higher Risk 1 2 3 4 5 6 7 Potentially Lower Returns Potentially Higher Returns	VGT	The Fund seeks to track the performance of a benchmark index that measures the investment return of information technology stocks. Specifically the MSCI US Investable Market Information Technology Index an index made up of stocks of large, mid-size, and small U.S. companies within the information technology sector.	0.25%

^{*}You can invest in a US self-select investment option when the relevant investment option is available to be added in your investment plan in the Sharesies app. All US self-select investment options will be available for investment by no later than 31 August 2025. Sharesies may make certain US self-select investment options available to a sample group of members for testing purposes before making these options available to investors generally. Please check the Sharesies app to confirm if the relevant option is available for investment.

US ETF investment op-	Ticker	Description	annual fund charges (Incl. GST)
iShares Bitcoin Trust ETE Lower Risk Higher Ris 1 2 3 4 5 6 7 Potentially Lower Returns Potentially Higher Return		The Trust seeks to reflect generally the performance of the price of bitcoin. The Trust seeks to reflect such performance before payment of the Trusts expenses and liabilities. The Shares are intended to constitute a simple means of making an investment similar to an investment in bitcoin rather than acquiring	0.37%
Schwab US Dividend Equity ETF Lower Risk Higher Risk 1 2 3 4 5 6 7 Potentially Lower Returns	SCHD	The Fund seeks to track the total return of the Dow Jones U.S. Dividend 100 Index. The Index is designed to measure the stock performance of high dividend yielding U.S. companies with a record of consistently paying dividends, selected for fundamental strength relative to their peers, based on financial ratios.	0.21%
iShares Global Clean Energy ETF Lower Risk 1 2 3 4 5 6 7 Potentially Lower Returns Potentially Higher Returns	ICLN	The Fund seeks to track the investment results of the S&P Global Clean Energy Index, which is designed to track the performance of approximately 100 clean energy-related companies. Under normal market conditions, the Fund generally will invest at least 80% of its assets in the component securities of its Underlying Index.	0.56%
Vanguard Total World Stock Index Fund ETF Lower Risk Higher Risk 1 2 3 4 5 6 7 Potentially Lower Returns Potentially Higher Returns	VT	The Fund seeks to track the performance of a benchmark index that measures the investment return of stocks of companies located in developed and emerging markets around the world. The Fund employs an indexing investment approach to track the performance of the FTSE Global All Cap Index and attempts to sample the index.	0.22%
Vanguard Total Bond Market Index Fund ETF Lower Risk Higher Ris 1 2 3 4 5 6 7 Potentially Lower Returns Potentially Higher Returns		The Fund seeks to track the performance of a broad, market-weighted bond index. The index is the Bloomberg U.S. Aggregate Float Adjusted Index. This Index measures the performance of a wide spectrum of public, investment-grade, taxable, fixed income securities in the United States, all with maturities of more than 1 year.	0.18%
SPDR Gold ETF Lower Risk Higher Rist 1 2 3 4 5 6 7 Potentially Lower Returns Potentially Higher Returns	GLD	The investment objective of the Trust is for the Shares to reflect the performance of the price of gold bullion, less the Trust's expenses. The Trust holds gold bullion and from time to time issues the Shares in Baskets in exchange for deposits of gold and distributes gold in connection with the redemption of Baskets.	0.55%
VanEck Semiconductor ETF Lower Risk Higher Ris 1 2 3 4 5 6 7 Potentially Lower Returns Potentially Higher Returns		The Fund seeks to replicate as closely as possible, before fees and expenses, the price and yield performance of the MVIS US Listed Semiconductor 25 Index, which includes common stocks of companies in the semiconductor industry. The Fund normally invests at least 80% of its assets in securities of the Index.	0.50%

^{*}You can invest in a US self-select investment option when the relevant investment option is available to be added in your investment plan in the Sharesies app. All US self-select investment options will be available for investment by no later than 31 August 2025. Sharesies may make certain US self-select investment options available to a sample group of members for testing purposes before making these options available to investors generally. Please check the Sharesies app to confirm if the relevant option is available for investment.