# **Fund Update**

SBS Wealth KiwiSaver Scheme SBS Wealth Income Fund for the quarter ended 31 March 2025 This fund update was first made publicly available 01 May 2025



What is the purpose of this update?

This document tells you how the SBS Wealth Income Fund has performed and what fees were charged. The document will help you to compare the fund with other funds. SBS Wealth Limited prepared this update in accordance with the Financial Markets Conduct Act 2013. This information is not audited and may be updated.

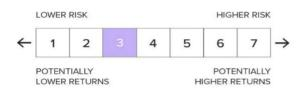
## **Description of this fund**

The fund aims to provide investors with a low-risk investment option that invests predominantly in income producing assets, the majority of these being cash and fixed interest investments. The Fund may also hold high dividend yielding equities and/or listed property and infrastructure investments.

Total value of the fund	\$253,788,323
Number of members in the fund	12,204
The date the fund started	14 October 2015
The date the fund started	14 October 201

# What are the risks of investing?

Risk indicator for the SBS Wealth Income Fund:



The risk indicator is rated from 1 (low) to 7 (high). The rating reflects how much the value of the fund's assets goes up and down. A higher risk generally means higher potential returns over time, but more ups and downs along the way.

To help you clarify your own attitude to risk, you can seek financial advice or work out your risk profile at

### www.sorted.org.nz/tools/investor-profiler.

Note that even the lowest category does not mean a risk-free investment, and there are other risks that are not captured by this rating.

This risk indicator is not a guarantee of a fund's future performance. The risk indicator is based on the returns data for the past 5 years. While risk indicators are usually relatively stable, they do shift from time to time. The risk indicator will continue to be updated in future fund updates.

See the product disclosure statement (PDS) for more information about the risks associated with investing in this fund.

# How has the fund performed?

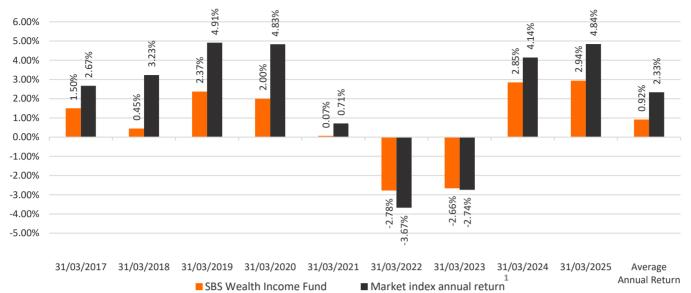
	Average over past five years	Past year	
Annual return	0.07%	2.94%	
(after deductions for charges and tax)	0.0770		
Annual return	0.87%	4.30%	
(after deductions for charges but before tax)			
Market index annual return	0.60%	4.84%	
(reflects no deductions for charges and tax)			

The market index annual return is based on a composite index, calculated using the target investment mix weightings of the underlying market indices that the fund invests into. The benchmark indices used for each asset class are defined in the Statement of Investment Policy and Objectives (SIPO).

Additional information about the market index is available in the SIPO on the offer register (search for SBS Wealth KiwiSaver Scheme) at **www.disclose-register.companiesoffice.govt.nz.** 



## **Annual Return Graph**



This shows the return after fund charges and tax for each year ending 31 March since the fund started. The last bar shows the average annual return since the fund started, up to 31 March 2025.

Important: This does not tell you how the fund will perform in the future.

Returns in this update are after tax at the highest prescribed investor rate (PIR) of tax for an individual New Zealand resident. Your tax may be lower.

#### What fees are investors charged?

Investors in the SBS Wealth Income Fund are charged fund charges. In the year to 31 March 2024 these were:

% o	net asset value	
Total fund charges (estimated)	0.86%	
Which are made up of -		
Total management and administration charges	0.86%	
Including -		
Manager's basic fee	0.50%	
Other management and administration charges $^{\rm 2}$	0.36%	
Total performance-based fees	0.00%	
Other Charges	Dollar amount per investor	

\$0.00

The percentage shown for the 'Other management and administration charges' includes an estimate of the fees and expenses incurred in the underlying funds in which the fund invests. Investors may also be charged individual action fees for specific actions or decisions (for example, for withdrawing from or switching funds). See the 'Other Material Information' document for the SBS Wealth KiwiSaver Scheme on the offer register (**www.discloseregister.companiesoffice.govt.nz**) for more information about those fees. Small differences in fees and charges can have a big impact on your

investment over the long term.

#### Example of how this applies to an investor

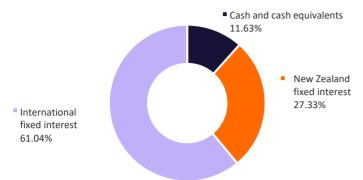
Hayley had \$10,000 in the fund at the start of the year and did not make any further contributions. At the end of the year, Hayley received a return after fund charges were deducted of \$430 (that is 4.30% of her initial \$10,000). This gives Hayley a total return after tax of \$294.00 for the year.



# What does the fund invest in?

This shows the types of assets that the fund invests in.

# Actual investment mix



#### Target investment mix

Asset type	Allocation
Cash and cash equivalents	15.00%
New Zealand fixed interest	25.00%
International fixed interest	60.00%

## **Top 10 investments**

Name	Percentage of fund net assets	Туре	Country	Credit rating (if applicable)
1 Dimensional Global Bond Sustainability PIE Fund	25.68%	International fixed interest	NZ	
2 iShares Global Aggregate Bond ESG UCITS ETF NZD Hedged	24.61%	International fixed interest	IE	
<sup>3</sup> Harbour NZ Core Fixed Interest Fund	24.05%	New Zealand fixed interest	NZ	
4 Dimensional Five-Year Diversified Fixed Interest PIE Fund	5.91%	International fixed interest	NZ	
5 Dimensional Two-Year Sustainability Fixed Interest PIE Fund	4.84%	International fixed interest	NZ	
6 Cash Deposit (ANZ Bank)	2.59%	Cash and cash equivalents	NZ	
7 SBS Bank 07/03/2029 6.14%	1.63%	New Zealand fixed interest	NZ	BBB+
8 Southland Building Society term deposit maturity 24/06/25	1.24%	Cash and cash equivalents	NZ	BBB
9 Southland Building Society term deposit maturity 10/07/25	1.23%	Cash and cash equivalents	NZ	BBB
10 Southland Building Society term deposit maturity 21/05/25	1.22%	Cash and cash equivalents	NZ	BBB

The top 10 investments make up 93.00% of the net asset value of the fund.

## **Currency hedging**

As at 31 March 2025 the fund has an exposure to foreign currency assets of 61.04%, of which 61.04% was hedged back to NZD. This means the fund's foreign currency exposure is 0.00%. More information on our currency hedging policy can be found in the SIPO on our website www.sbswealth.co.nz/kiwisaver-scheme/kiwisaver-scheme-document-library/.



## **Key personnel**

This shows the directors and employees who have the most influence on the investment decisions of the fund.

Name	Current position	Time in current position	Previous or other position	Time in previous or other position
Phil Ellison	Non-executive Director / Investment Committee member	2 years and 8 months	Founder and CEO, Finance Now Ltd	22 years and 1 month
Martin Pike	Chief Investment Officer	9 years and 6 months	National Manager, Investment Product & Services, AMP Financial Services	2 years and 4 months
Morne Redgard	Chief Executive Officer, SBS Wealth Limited	1 year and 10 months	Chief Customer Officer, Kiwi Wealth Ltd	1 year and 8 months
Mike Skilling	Non-executive Director / Investment Committee chairperson	8 years and 10 months	GM Business Financial Services & Private Banking, BNZ	8 years and 0 months
Derek Young	Chief Operating Officer	1 year and 8 months	Executive Director, Funds Administration New Zealand Ltd	19 years and 1 month

#### **Further information**

You can also obtain this information, the PDS for the SBS Wealth KiwiSaver Scheme, and some additional information from the offer register at www.disclose-register.companiesoffice.govt.nz.

## Notes

- <sup>1</sup> Note that market indices reflect no deduction for charges and tax.
- <sup>2</sup> This covers expenses incurred in running the fund (e.g. accounting, audit, and regulatory compliance costs). This also covers the Supervisor's annual fee (for the services it provides) and an estimate of fees and expenses incurred by the underlying funds. Our estimates are made on the basis of reasonable assumptions about the ongoing level of fees and costs expected to be charged (taking into account the actual fees and costs as a percentage of average net asset value that were charged for the most recent scheme year). These fees are deducted from, and reflected in the unit price of the fund.



Phone Email Web 0800 727 935 contact@sbswealth.co.nz sbswealth.co.nz

