

# Fisher Funds Managed Funds Fund Update

# **Income Fund**

For the quarter ended: 30 September 2024 This fund update was first made publicly available on: 29 October 2024.

#### What is the purpose of this update?

This document tells you how the Income Fund has performed and what fees were charged. The document will help you to compare the fund with other funds. Fisher Funds Management Limited prepared this update in accordance with the Financial Markets Conduct Act 2013. This information is not audited and may be updated.

## **Description of this Fund**

The fund aims to provide stable returns over the long term by investing in New Zealand and international fixed interest assets.

Total value of the fund	\$45,186,843
Number of investors in the fund <sup>1</sup>	1,057
The date the fund started	18 April 2011

# What are the risks of investing?

Risk indicator for the Income Fund:

Lower	isk				Hig	gher risk
1	2	3	4	5	6	7
Potentially lower returns Potentially higher return			r returns			

The risk indicator is rated from 1 (low) to 7 (high). The rating reflects how much the value of the fund's assets goes up and down. A higher risk generally means higher potential returns over time, but more ups and downs along the way.

To help you clarify your own attitude to risk, you can seek financial advice or work out your risk profile at ipg.fisherfunds.co.nz/ffmf.

Note that even the lowest category does not mean a risk-free investment, and there are other risks that are not captured by this rating.

This risk indicator is not a guarantee of a fund's future performance. The risk indicator is based on the returns data for the past 5 years. While risk indicators are usually relatively stable, they do shift from time to time. The risk indicator will continue to be updated in future fund updates.

See the product disclosure statement (PDS) for more information about the risks associated with investing in this fund.

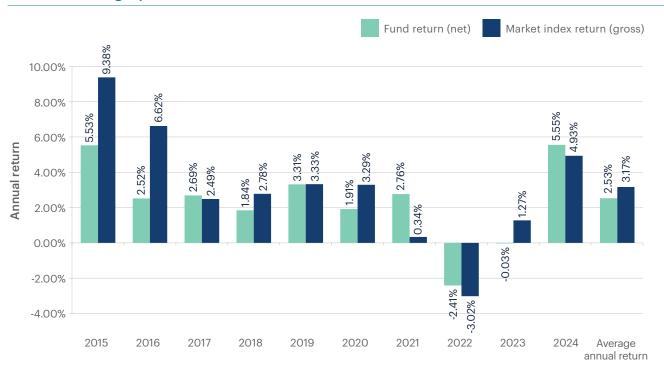
## How has the fund performed?

	Average over past 5 years	Past year
Annual return (after deductions for charges and tax)	1.86%	7.64%
Annual return (after deductions for charges but before tax)	2.58%	10.76%
Market index annual return (reflects no deduction for charges and tax)	1.77%	8.22%

For the period covered by this fund update the market index is the S&P/NZX 2 Year Swap Index. Additional information about the market index is available on the offer register at <a href="disclose-register.companiesoffice.govt.nz">disclose-register.companiesoffice.govt.nz</a> under Fisher Funds Managed Funds or OFR10667.



#### Annual return graph



This shows the return after fund charges and tax for the last 10 years ending 31 March. The last bar shows the average annual return for the last 10 years, up to 30 September 2024.

Important: This does not tell you how the fund will perform in the future.

Returns in this update are after tax at the highest prescribed investor rate (PIR) of tax for an individual New Zealand resident. Your tax may be lower. The market index return reflects no deduction for charges and tax.

### What fees are investors charged?

Investors in the Income Fund are charged fund charges that include GST. In the year to 31 March 2024 these were:

	% of net asset value
Total fund charges	1.01%
Which are made up of:	
Total management and administration charges	1.01%
Including:	
Manager's basic fee	0.76%
Other management and administration charges	0.25%
Total performance-based fees	0.00%

Small differences in fees and charges can have a big impact on your investment over the long term.



# Example of how this applies to an investor

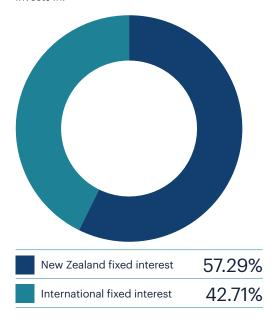
Katie had \$10,000 in the fund at the start of the year and did not make any further contributions. At the end of the year, Katie received a return after fund charges were deducted of \$764 (that is 7.64% of her initial \$10,000). Katie did not pay other charges. This gives Katie a total return after tax of \$764 for the year.



#### What does the fund invest in?

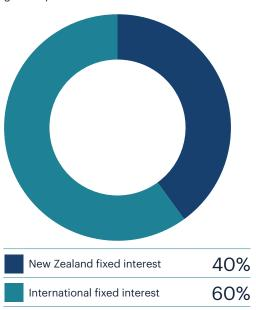
#### **Actual investment mix**

This shows the types of assets that the fund invests in.



#### Target investment mix

This shows the mix of assets that the fund generally intends to invest in.



#### **Currency hedging**

The benchmark currency hedge ratio for International fixed interest is 100% hedged into NZD. At quarter end the fund was 99.9% hedged into NZD.

#### **Top 10 investments**

Name	% of fund net assets	Туре	Country	Credit rating (if applicable)
ANZ 10 A/C - Current Accounts	7.50%	Cash and cash equivalents	NZ	AA-
Te Tumu Whakatupu Ltd 29/04/32 11.00%	4.62%	New Zealand fixed interest	NZ	NA
Macquarie Group Ltd 09/08/26 5.108%	3.86%	International fixed interest	US	A+
Whitbread PLC 16/10/2025 3.375%	2.34%	International fixed interest	GB	BBB
Chorus Limited 12/28 6.38%	2.14%	New Zealand fixed interest	NZ	BBB
UBS Group AG 29/07/2026 5.125%	2.04%	International fixed interest	US	BBB-
Metlifecare Limited 30/09/2026 3.00%	2.04%	New Zealand fixed interest	NZ	BBB
NatWest Grp PLC 11/31 2.105% Call 08/26	1.94%	International fixed interest	GB	BBB+
TR Group Limited 05/10/2026 3.532%	1.85%	New Zealand fixed interest	NZ	BBB-
Nationwide Building Society 10/26 1.50%	1.83%	International fixed interest	US	A+

The top 10 investments make up 30.16% of the fund.

# **Managed Funds**



#### Key personnel

Name	Current position	Time in current position	Previous or other position	Time in previous or other position
Ashley Gardyne	Chief Investment Officer	3 Years, 3 Months	Senior Portfolio Manager, International Equities, Fisher Funds Management Limited	5 Years, 5 Months
Quin Casey <sup>2</sup>	Senior Portfolio Manager, Fixed Interest	O Years, 2 Months	Portfolio Manager - Credit, Fisher Funds Management Limited	4 Years, 10 Months
Matt Logan <sup>2</sup>	Portfolio Manager - Credit	O Years, 1 Months	Senior Investment Analyst, Fixed Interest, Fisher Funds Management Limited	12 Years, 5 Months

#### **Further information**

You can also obtain this information, the PDS for the Fisher Funds Managed Funds, and some additional information from the offer register at <u>disclose-register.companiesoffice.govt.nz</u> under Fisher Funds Managed Funds or OFR10667.

#### **Notes**

<sup>&</sup>lt;sup>1</sup> Number of accounts held by investors in the fund.

<sup>&</sup>lt;sup>2</sup> Quin Casey, Senior Portfolio Manager — Fixed Interest, and Matt Logan, Portfolio Manager — Credit, have replaced David McLeish as key personnel having influence on investment decisions for the fund.