

# Fund Update

for the quarter ended 30 September 2024

This fund update was first made publicly available on 29 October 2024

# What is the purpose of this update?

This document tells you how the AMP Growth Managed Fund has performed and what fees are charged. The document will help you to compare the fund with other funds. AMP Wealth Management New Zealand Limited prepared this update in accordance with the Financial Markets Conduct Act 2013. This information is not audited and may be updated.

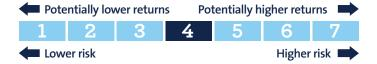
## Description of this fund

The fund has a well-diversified portfolio that aims to provide growth, primarily through holding growth assets diversified with a lower allocation to lower-risk income assets. The fund aims to achieve medium to high returns, in exchange there will be larger movements up and down in the value of your investments.

Total value of the fund	\$13,342,238
The date the fund started	18 May 2022

## What are the risks of investing?

Risk indicator for the AMP Growth Managed Fund<sup>1</sup>:



The risk indicator is rated from 1 (low) to 7 (high). The rating reflects how much the value of the fund's assets goes up and down. A higher risk generally means higher potential returns over time, but more ups and downs along the way.

To help you clarify your own attitude to risk, you can seek financial advice or work out your risk profile at **sorted.org.nz/tools/investor-profiler**.

Note that even the lowest category does not mean a risk-free investment, and there are other risks that are not captured by this rating.

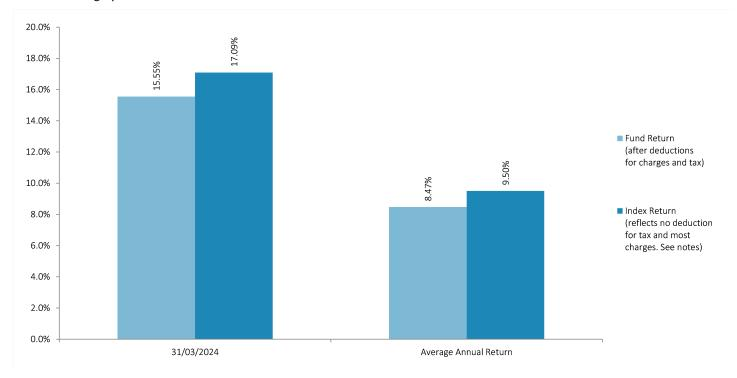
This risk indicator is not a guarantee of a fund's future performance. The risk indicator is based on the returns data for the past 5 years. While risk indicators are usually relatively stable, they do shift from time to time. The risk indicator will continue to be updated in future fund updates. See the product disclosure statement (PDS) for more information about the risks associated with investing in this fund.

## How has the fund performed?

	Past year	
Annual return (after deductions for charges and tax)	17.45%	
Annual return (after deductions for charges but before tax)	19.56%	
Market index annual return (reflects no deduction for charges and tax)	21.20%	

The market index annual return is based on a composite index, calculated using the target investment mix weightings of the underlying market indices that the fund invests into. Additional information about the market index is available on the offer register at **disclose-register.companiesoffice.govt.nz**. Index disclaimers can be found on the AMP website at **amp.co.nz/indexdisclaimers**.

#### Annual return graph



This shows the return after fund charges and tax for each year ending 31 March since the fund started. The last bar shows the average annual return since the fund started, up to 30 September 2024.

**Important:** This does not tell you how the fund will perform in the future.

Returns in this update are after tax at the highest prescribed investor rate (PIR) of tax for an individual New Zealand resident. Your tax may be lower.

# What fees are investors charged?

Investors in the AMP Growth Managed Fund are charged fund charges. In the year to 31 March 2024 these were:

	% of net asset value
<b>Total fund charges</b> (estimated) <sup>2</sup>	0.80%
Which are made up of -	
Total management and administration charges (estimated)	0.80%
Including -	
Manager's basic fee	0.74%
Other management and administration charges (estimated) <sup>3</sup>	0.06%
Total performance-based fees	0.00%

<sup>\*</sup> Based on an increase in expenses, the Manager estimates that the total fund charges for the next scheme year will increase to 0.81% of the net asset value.

Other charges	Dollar amount per investor or description of how charge is calculated
NII	

Investors may also be charged individual action fees for specific actions or decisions (for example, for withdrawing from or switching funds). See the 'Other Material Information' document on the entry relating to the offer of interests in the AMP Managed Funds maintained on the offer register (disclose-register.companiesoffice.govt.nz) for more information about those fees.

Small differences in fees and charges can have a big impact on your investment over the long term.

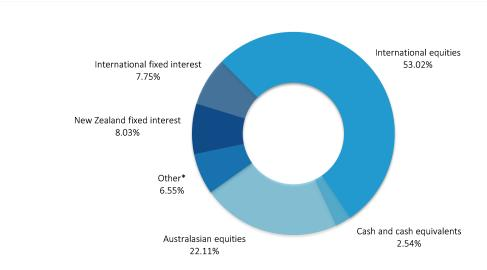
## Example of how this applies to an investor

Craig had \$10,000 in the fund at the start of the year and did not make any further contributions. At the end of the year, Craig received a return after fund charges were deducted of \$1,745.00 (that is 17.45% of his initial \$10,000). Craig also paid \$0.00 in other charges. This gives Craig a total return after tax of \$1,745.00 for the year.

# What does the fund invest in?

# Actual investment mix<sup>4</sup>

This shows the types of assets that the fund invests in.



# **Target investment mix**

This shows the mix of assets that the fund generally intends to invest in.

Asset Type	Allocation
Cash and cash equivalents	2.50%
New Zealand fixed interest	10.00%
International fixed interest	7.00%
Australasian equities	22.00%
International equities	52.00%
Listed property	0.00%
Unlisted property	0.00%
Commodities	0.00%
Other*	6.50%

<sup>\*</sup>Other includes direct and listed infrastructure assets.

# Top 10 investments<sup>4</sup>

	Name	Percentage of fund net assets	Asset Type	Country	Credit rating (if applicable)
1	Fisher & Paykel Healthcare Corporation Limited	2.74%	Australasian equities	New Zealand	N/A
2	Apple Inc	2.22%	International equities	United States	N/A
3	NVIDIA Corp	1.94%	International equities	United States	N/A
4	Microsoft Corp	1.93%	International equities	United States	N/A
5	BNP USD Account	1.74%	Cash and cash equivalents	United States	N/A
6	Infratil Limited	1.61%	Australasian equities	New Zealand	N/A
7	Auckland International Airport Limited	1.52%	Australasian equities	New Zealand	N/A
8	New Zealand Government Inflation Linked Bond - maturing 20 Sep 2035	1.37%	New Zealand fixed interest	New Zealand	Aaa
9	Amazon.com Inc	1.14%	International equities	United States	N/A
10	Meridian Energy Limited	1.04%	Australasian equities	New Zealand	N/A

The top 10 investments make up 17.25% of the fund.

#### **Currency hedging**

The Fund will (or will invest in underlying funds that will) target:

- fully hedging foreign currency exposure from International fixed interest and Australasian equities;
- hedging foreign currency exposure from International equities Developed markets at 50% hedged to New Zealand dollars; and
- not hedging foreign currency exposure from International equities Emerging markets.
- a range of foreign currency hedging may be used at the discretion of the Manager Other Direct infrastructure.

# Key personnel

This shows the directors and employees who have the most impact on the investment decisions of the fund.

Name	Current position	Time in current position	Other current position	Time in other current position
Jeffery Darren Ruscoe	Investment Committee	5 years and	Managing Director,	2 years and
	Member	6 months	AMP Wealth Management New Zealand	5 months
Mark David Ennis	Investment Committee Member	4 years and 2 months	Managing Director / Director, AdviceFirst Limited / AMP Wealth Management New Zealand	4 years and 7 months
Katie Priscilla Breatnach *	Investment Committee	1 year and	Director / GM Legal & Governance,	1 year and
	Member	7 months	AMP Wealth Management New Zealand	10 months

<sup>\*</sup> Resigned from all current positions effective from 1 October 2024.

### Further information

You can also obtain this information, the PDS for the AMP Managed Funds, and some additional information from the offer register at **disclose-register.companiesoffice.govt.nz**.

#### **Notes**

- As the fund started on 18 May 2022, actual returns for the last five years are not available. To calculate the risk indicator for the five year period up to the date of this fund update, a combination of market index returns and actual fund returns have been used where relevant. We consider this to be the most appropriate way to calculate the risk indicator, but as a result of this calculation, the risk indicator may provide a less reliable indicator of the potential future volatility of the fund than it would if actual returns for the last five years were able to be used.
- 2 The total fund charges are inclusive of any applicable GST.
- 3 The other management and administration charges include estimates of underlying fund charges provided by underlying fund managers.
- 4 The actual investment mix and top ten investments have been calculated excluding cash and cash equivalents held for operational purposes.

Phone 0800 267 001

Email investments@amp.co.nz

Web amp.co.nz

Follow Us On



Want to know more?

For more information about the Scheme, please visit amp.co.nz/investments/managed-funds, contact us on 0800 267 001 or talk to your Adviser today.